

# Alpha Saudi Equity Fund

2023,2<sup>nd</sup> Quarter Report



### Fund's Objectives

To provide medium and long-term capital growth by investing in listed equities in the Saudi Market. The Fund invests its assets in a diversified portfolio of Shariah compliant companies listed in the Saudi Equity market.

## Fund's Information

- Fund's start date: 25/07/2018
- Unit price upon offering:10.00
- Size of the Fund: 315,020,016.05
- Type of the Fund: Public Fund
- Currency of the Fund: SAR
- Level of risk: High Risk
- Benchmark: S&P Shariah Domestic price return
- Number of distributions: N/A
- Percentage of fees for the management of the invested funds (if any): N/A
- The investment advisor and fund sub-manager (if any): N/A
- The number of days of the weighted average (if any): N/A

# Definitions

- Standard Deviation: A statistic that measures the dispersion of a dataset relative to its mean.
- Sharpe indicator: It is a measure of risk-adjusted return. It describes how
  much excess return you receive for the volatility of holding a riskier asset.
- Tracking Error: The divergence between the price behavior of a position or a portfolio and the price behavior of a benchmark.
- Beta: A measure of the volatility or systematic risk of a security or portfolio compared to the market as a whole.
- Alpha: It is the excess return of an investment relative to the return of a benchmark index.
- <u>Information index</u>: A measurement of portfolio returns beyond the returns of a benchmark, usually an index, compared to the volatility of those returns.

### Contact Information

- Phone number: 920033594
- Website: www.alphacapital.com.sa
- Email: clientrelations@alphacapital.com.sa

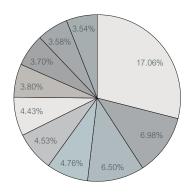


	Item	2 <sup>nd</sup> Quarter			
Price Information	Unit price	SAR 25.10941			
	% Change from last quarter	13.96%			
	Dual unit price (if any)	N/A			
	Total units of the fund		12,545,894.93		
	Total net assets	SAR 315,020,016.05			
	P/E ratio (if any)		N/A		
	Item ———	2 <sup>nd</sup> Quarter			
		Value	%		
Fund Information	Total expense ratio	1,276,795.99	0.43%		
	Borrowing (if any)	0.00	0.00		
	Dealing expenses	4,071.00	0.00%		
	Investments of the fund manager (if any)	4,601,949.12	1.55%		
	Distributions of profits	0.00	0.00		
	Item		Details		
Details of the Fund's Ownership Investments	Full ownership		N/A		
	Usufruct right		N/A		

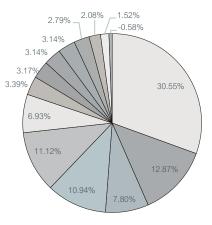


■Al Rajhi Bank■Al Inma Bank

# Top 10 Investments\* Saudi Re For Cooperative Reinsurance Ataa Educational Co SIPCHEM Nahdi Medical Co Aldawaa Medical Services Co The Company for Cooperative Insurance SULAIMAN ALHABIB Bank Al Jazira Banks Insurance Consumer Services Materials





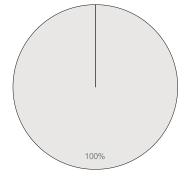


Assets Distribution (by Geography)

Assets Distribution

(by Sector)\*

During the period from the date of inception (25/07/2018) until the date of the report (21/06/2023), the fund invested its assets in shares of Saudi listed companies that are compliant with the shariah principals.



■Saudi Arabia

### Return Analysis

Item*	3 months	Year to date	One year	3 years	5 years
Fund performance	13.96%	20.62%	16.13%	131.60%	N/A
Benchmark performance	7.65%	10.71%	1.45%	59.02%	N/A
Performance difference	6.31%	9.91%	14.68%	72.58%	N/A

<sup>\*</sup> As of end of Quarter on 21st June 2023

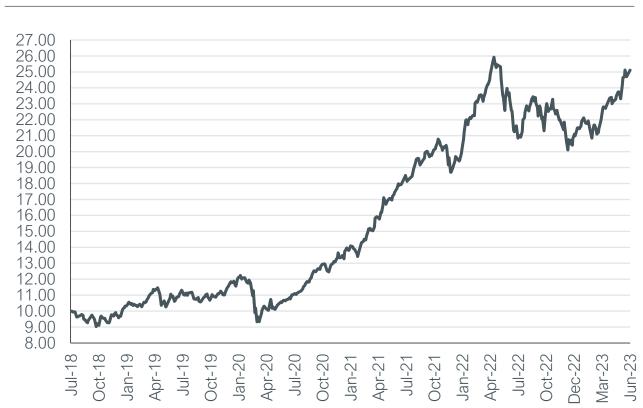
<sup>\*</sup> As of beginning of Quarter on 3<sup>rd</sup> Apr 2023



### Performance and Risks

Performance and Risks standards	3 months	Year to date	One year	3 years	5 years
Standard deviation	13.82%	13.39%	17.11%	15.54%	N/A
Sharpe indicator	0.91	1.33	0.66	8.00	N/A
Tracking error	6.78%	5.93%	5.68%	5.80%	N/A
Beta	0.96	0.89	0.94	0.92	N/A
Alpha	6.63%	10.92%	14.55%	76.65%	N/A
Information index	0.93	1.67	2.58	12.51	N/A

### Fund Performance Since Inception





# Disclaimer

Alpha Capital Company is a licensed capital market institution by the Capital Market Authority. Alpha Capital Company does not guarantee the performance of any investment. The value of an investment in the Fund is variable and may increase or decrease. The performance of the fund or the benchmark does not reflect and could not be considered as a guide for the future performance. There is no guarantee to the unit holders that the Fund's absolute performance or its performance relative to the Benchmark will be repeated or similar to the previous performance. The prices or value or income of the units of the Fund may decrease and the investor may get back less than the amount invested. The income of the Fund from investment in securities may fluctuate and a part of the capital invested may be used to pay that income. Alpha Capital Company is not obliged to accept the redemption request of the units at the value of the offering. The value of the units and their revenues are subject to fluctuations. The investment may not be usitable for all recipients; Alpha Capital Company recommends that if they have any doubts, they should seek advice from their investment adviser. Fees and charges apply as per Terms and Conditions ("TEC"); please refer to the TEACs for more details on the risks involved while investing in the Fund. To obtain a copy of the TEAC, information memorandum (if any), fund reports to unitholders and financial statements, please visit our website <a href="https://www.alphacapital.com.sa">www.alphacapital.com.sa</a> or call 920033594 or visit us on our main office. Alpha Capital Company may invest into the Fund and has or may have a position or holding in the securities.