

Ataa Educational Company

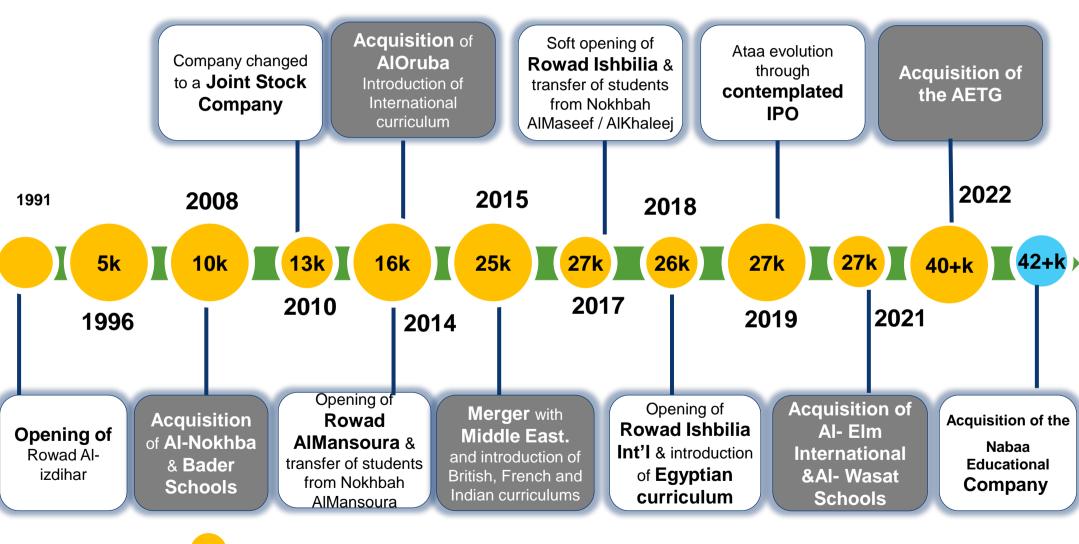
Investor Presentation Q3 2022





Ataa key milestones

Our journey so far



Refers to number of students

May 2022

Introduction to Ataa Educational Company ("Ataa") Ataa snapshot

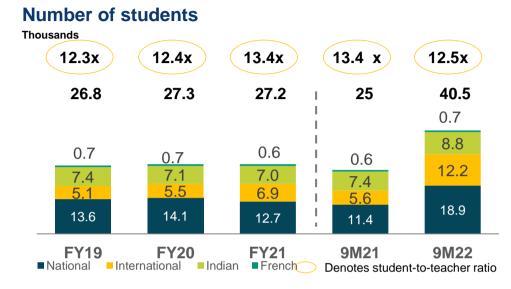
9M 2022	9M 2021	9M 2022	9M 2021
413M SAR Revenues 121% growth	187M SAR Revenues	71M SAR Net Income Shareholders in the company	18M SAR Net Income
167M SAREBITDAR146%115M SARExcluding the gains from Acquisitions	68M SAR EBITDAR	40% EBITDAR Margin 28% Excluding the gains from Acquisitions	36%
40,467 Number Of Student 62% growth	24,987 Number Of Student	12,5 Student / Teacher ratio	13,4 Student / Teacher ratio

Leading K-12 operator with one of the most diversified offerings in KSA

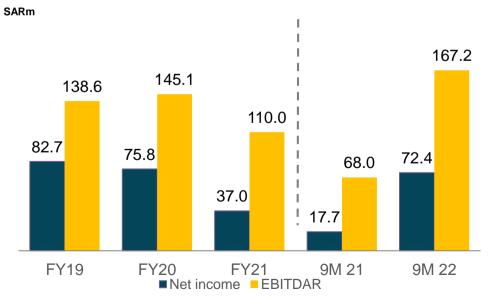


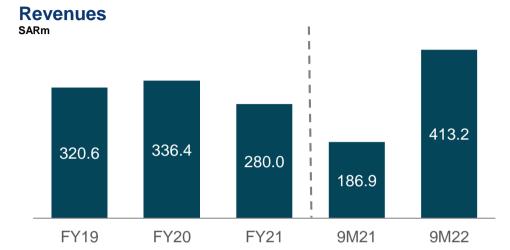
Key Financial Summary

Robust financial performance despite economic headwinds

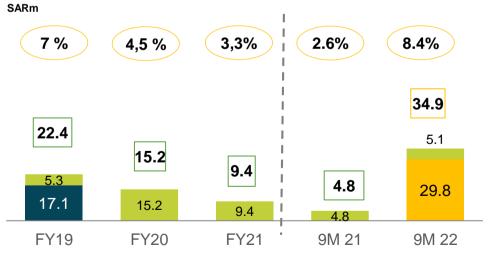


Net Income and EBITDAR





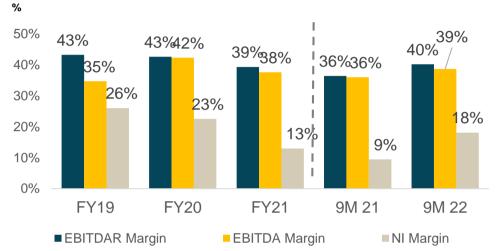
CAPEX



Ishbelia capex Alwurud & Alson & Jeel almajd Maintenance capex

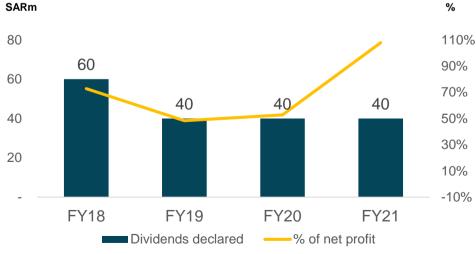
Denotes CAPEX as a percentage of Revenues

Strong margins to drive cash generation with significant headroom to grow

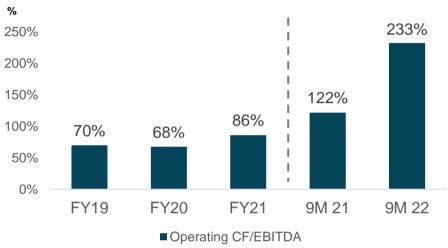


Strong sustainable margins...

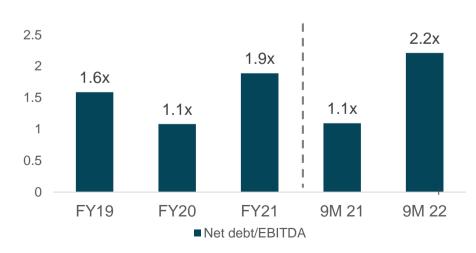
...and dividends distributions...



...driving cash generating profile...



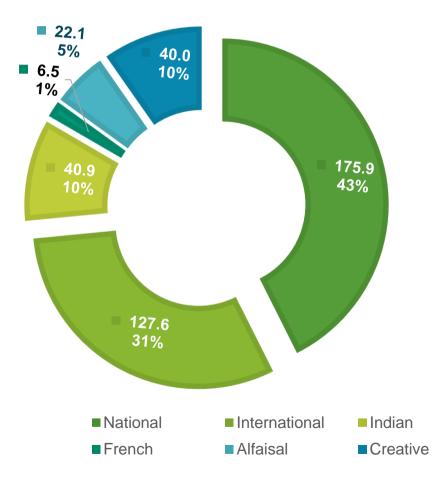
...with significant headroom to grow



Source: Company information 1. Based on LTM figures (12Manth)

Revenue Break-Down

Revenue by School



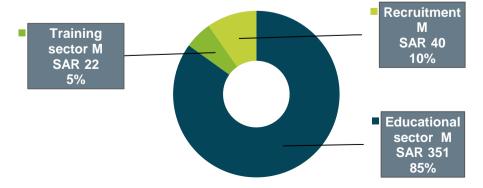
Segment Reporting

					Var (YTD
SR in 000s	9M 2021	%	9M 2022	%	21-22)
National	96,300	51%	175,939	42%	82.7%
International	55,536	30%	127,627	31%	1 29.8 %
Indian	29,443	16%	40,910	10%	38.9%
French	5,667	3%	6,537	2%	15.3%
Alfaisal- Training	0	0%	22,140	5%	0.0%
Creative-Recruitment	0	0%	40,013	10%	0.0%
Total net revenue	186,946		413,166		121.0%

Revenue Break-Down Revenue by School

Rowad	Rowad	Rowad	Rowad	Dewed	No. Libba	AL 51				
			nowaa	Rowad	Nokhba	Al-Fikr	Al-Oruba	Middle East	Sulaimaniya	New
Al-Izdihar	Al-Rowabi	Al-Mansoura	Ishbilia	Al-Andalus	Al-Kharj		International	International	International	Middle East
42,520	20,734	13,130	24,851	7,273	4,847	5,331	30,435	36,518	6,537	21,408
10%	5%	3%	6%	2%	1%	1%	7%	9%	2%	5%
37,102	17,100	11,000	17,100	5,987	3,498	4,513	25,358	26,591	5,667	19,724
20%	9%	6%	9%	3%	2%	2%	14%	14%	3%	11%
15%	21%	19%	45%	21%	39%	18%	20%	37%	15%	9%
Modern	Rowad	Aleilm	Al-Awsat	Amjad	Al-jawdah	Al-Alson	Jeel Al-majd	Al-Yasmin	Alfaisal	Creative
Middle East	Ishbilia Int'l2	International		Qurtabe						
10,259	5,905	16,132	7,576	28,378	21,300	31,183	7,454	9,243	22,140	40,012
3%	1%	4%	2%	7%	5%	8%	2%	2%	5%	10%
9,719	3,587	14,041	6,357	15,744	12,660	14,931	5,079	7,593	0	0
5%	2%	0%	0%	0%	0%	0%	0%	0%	0%	0%
5.6%	65%	15%	19%	80%	68%	109%	47%	21.7%	0%	0.0%
	42,520 10% 37,102 20% 15% Modern Middle East 10,259 3% 9,719 5%	42,520 20,734 10% 5% 37,102 17,100 20% 9% 15% 21% Modern Rowad Middle East Ishbilia Int'l2 3% 1% 9,719 3,587 5% 2%	42,520 20,734 13,130 10% 5% 3% 37,102 17,100 11,000 20% 9% 6% 15% 21% 19% Modern Rowad Aleilm Middle East Ishbilia Int'l2 International 3% 1% 4% 9,719 3,587 14,041 5% 2% 0%	42,520 20,734 13,130 24,851 10% 5% 3% 6% 37,102 17,100 11,000 17,100 20% 9% 6% 9% 15% 21% 19% 45% Modern Rowad Aleilm Al-Awsat Middle East Ishbilia Int'l2 International 7,576 3% 1% 4% 2% 9,719 3,587 14,041 6,357 5% 2% 0% 0%	42,520 20,734 13,130 24,851 7,273 10% 5% 3% 6% 2% 37,102 17,100 11,000 17,100 5,987 20% 9% 6% 9% 3% 15% 21% 19% 45% 21% Modern Rowad Aleilm Al-Awsat Amjad Middle East Ishbilia Int'l2 International Qurtabe 3% 1% 4% 2% 7% 3% 1% 4% 2% 7% 9,719 3,587 14,041 6,357 15,744 5% 2% 0% 0% 0%	42,520 20,734 13,130 24,851 7,273 4,847 10% 5% 3% 6% 2% 1% 37,102 17,100 11,000 17,100 5,987 3,498 20% 9% 6% 9% 3% 2% 15% 21% 19% 45% 21% 39% 15% 21% 19% 45% 21% 39% Modern Rowad Aleilm Al-Awsat Amjad Al-jawdah Middle East Ishbilia Int'l2 International Qurtabe 21,300 3% 1% 4% 2% 7% 5% 9,719 3,587 14,041 6,357 15,744 12,660 5% 2% 0% 0% 0% 0% 0%	42,520 20,734 13,130 24,851 7,273 4,847 5,331 10% 5% 3% 6% 2% 1% 1% 37,102 17,100 11,000 17,100 5,987 3,498 4,513 20% 9% 6% 9% 3% 2% 2% 15% 21% 19% 45% 21% 39% 18% 15% 21% 19% 45% 21% 39% 18% Modern Rowad Aleilm Al-Awsat Amjad Al-jawdah Al-Alson Middle East Ishbilia Int'l2 International Qurtabe 21,300 31,183 3% 1% 4% 2% 7% 5% 8% 9,719 3,587 14,041 6,357 15,744 12,660 14,931 5% 2% 0% 0% 0% 0% 0% 0%	42,520 20,734 13,130 24,851 7,273 4,847 5,331 30,435 10% 5% 3% 6% 2% 1% 1% 7% 37,102 17,100 11,000 17,100 5,987 3,498 4,513 25,358 20% 9% 6% 9% 3% 2% 2% 14% 15% 21% 19% 45% 21% 39% 18% 20% Modern Rowad Aleilm Al-Awsat Amjad Al-jawdah Al-Alson Jeel Al-majd Middle East Ishbilia Int'12 International Qurtabe 2% 3% 2% 2% 10,259 5,905 16,132 7,576 28,378 21,300 31,183 7,454 3% 1% 4% 2% 7% 5% 8% 2% 9,719 3,587 14,041 6,357 15,744 12,660 14,931 5,079 5% 2% <td>42,520 20,734 13,130 24,851 7,273 4,847 5,331 30,435 36,518 10% 5% 3% 6% 2% 1% 1% 7% 9% 37,102 17,100 11,000 17,100 5,987 3,498 4,513 25,358 26,591 20% 9% 6% 9% 3% 2% 2% 14% 14% 15% 21% 19% 45% 21% 39% 18% 20% 37% 5 21% 19% 45% 21% 39% 18% 20% 37% 6 9% 6% 9% 3% 18% 20% 37% 7 19% 45% 21% 39% 18% 20% 37% Modern Rowad Aleilm Al-Awsat Amjad Al-Jawdah Al-Alson Jeel Al-majd Al-Yasmin 10,259 5,905 16,132 7,576 28,378 21,300<td>42,520 20,734 13,130 24,851 7,273 4,847 5,331 30,435 36,518 6,537 10% 5% 3% 6% 2% 1% 1% 7% 9% 2% 37,102 17,100 11,000 17,100 5,987 3,498 4,513 25,358 26,591 5,667 20% 9% 6% 9% 3% 2% 2% 14% 14% 3% 15% 21% 19% 45% 21% 39% 18% 20% 37% 15% 15% 21% 19% 45% 21% 39% 18% 20% 37% 15% Modern Rowad Aleilm Al-Awsat Amjad Al-Jawdah Al-Alson Jeel Al-majd Al-Yasmin Alfaisal Middle East Ishbilia Int'12 International Qurtabe 2% 5% 8% 2% 2% 5% 3% 1% 4% 2% 7% 5% 8% 2% 2% 5% 9,719 3,587</td></td>	42,520 20,734 13,130 24,851 7,273 4,847 5,331 30,435 36,518 10% 5% 3% 6% 2% 1% 1% 7% 9% 37,102 17,100 11,000 17,100 5,987 3,498 4,513 25,358 26,591 20% 9% 6% 9% 3% 2% 2% 14% 14% 15% 21% 19% 45% 21% 39% 18% 20% 37% 5 21% 19% 45% 21% 39% 18% 20% 37% 6 9% 6% 9% 3% 18% 20% 37% 7 19% 45% 21% 39% 18% 20% 37% Modern Rowad Aleilm Al-Awsat Amjad Al-Jawdah Al-Alson Jeel Al-majd Al-Yasmin 10,259 5,905 16,132 7,576 28,378 21,300 <td>42,520 20,734 13,130 24,851 7,273 4,847 5,331 30,435 36,518 6,537 10% 5% 3% 6% 2% 1% 1% 7% 9% 2% 37,102 17,100 11,000 17,100 5,987 3,498 4,513 25,358 26,591 5,667 20% 9% 6% 9% 3% 2% 2% 14% 14% 3% 15% 21% 19% 45% 21% 39% 18% 20% 37% 15% 15% 21% 19% 45% 21% 39% 18% 20% 37% 15% Modern Rowad Aleilm Al-Awsat Amjad Al-Jawdah Al-Alson Jeel Al-majd Al-Yasmin Alfaisal Middle East Ishbilia Int'12 International Qurtabe 2% 5% 8% 2% 2% 5% 3% 1% 4% 2% 7% 5% 8% 2% 2% 5% 9,719 3,587</td>	42,520 20,734 13,130 24,851 7,273 4,847 5,331 30,435 36,518 6,537 10% 5% 3% 6% 2% 1% 1% 7% 9% 2% 37,102 17,100 11,000 17,100 5,987 3,498 4,513 25,358 26,591 5,667 20% 9% 6% 9% 3% 2% 2% 14% 14% 3% 15% 21% 19% 45% 21% 39% 18% 20% 37% 15% 15% 21% 19% 45% 21% 39% 18% 20% 37% 15% Modern Rowad Aleilm Al-Awsat Amjad Al-Jawdah Al-Alson Jeel Al-majd Al-Yasmin Alfaisal Middle East Ishbilia Int'12 International Qurtabe 2% 5% 8% 2% 2% 5% 3% 1% 4% 2% 7% 5% 8% 2% 2% 5% 9,719 3,587

SEGMENT REPORTING



Overview of national curriculum portfolio

	المعلم المعلم المعلم المعلم الم	للمعلوم المعلوم الم المعلوم المعلوم ال المعلوم المعلوم المعلو	مجاوبا الرواد الأولي الماليون الرواد الأولي الماليون المرواد الأولي الماليون Alterad Albert Mansoura	Alexandratic School Browad Ishbiilia	معادین ادرونو الاعلم Altered Parks Network States Altered Parks Network States Network States Altered Parks	Nokhba Al- Kharj	Al-Fikr	لدارین تونی مانین عود کردارین Alwasat Schools Schools
Curriculum		UKUSZUM				E CALLER CALL		
Area (sqm)	60,600	15,000	14,225	18,562	12,100	11,046	9,600	9,600
Ownership	Owned / leased	Owned	Owned	Owned	Owned	Leased	Leased	Leased
Classrooms	245	174	115	175	64	46	49	97
Capacity	6,125	4,350	2,875	4,375	1,600	920	980	2,424
Number of students	3,193	2,161	1.819	3,432	933	896	621	1,211
Utilization	52%	50%	63%	78%	58%	97%	63%	50%
Avg. net tuition (SAR)	19.100	13.900	10.600	11.400	12.200	8.200	13.400	9.100
EBITDA contribution ¹	11.9%	4%	0.6%	4.6%	(0.02%)	1%	(1.3%)	(1.9%)
Student to teacher ratio	11.9	12.9	13.4	13	10.8	13	11.3	10.7

Overview of international curriculum portfolio

	منازمان المعالم معالم	Al-Oruba International	Middle East Int'	Sulaimaniya Int'l	New Middle East	Modern Middle East	Al-Elm International School
Curriculum					۲	۲	
Area (sqm)	9,240	19,485	4,558	2,641	7,981	14,000	14,000
Ownership	Owned	Leased	Leased	Leased	Leased	Leased	Leased
Classrooms	108	142	148	44	233	142	80
Capacity	2,700	3,550	3,600	880	4,660	3,550	1,987
Number of students	568	2.654	3.155	655	4.255	2.443	1.391
Utilization	21%	75%	88%	74%	91%	69%	70%
Avg. net tuition (SAR)	17.400	16.100	17.300	13.500	6.500	5.200	14.400
EBITDA contribution ¹	1.6%	11%	15.1%	0.6%	9.5%	4.6%	2.3%
Student to teacher ratio	10.9	16.1	12.9	8	10.6	14	13.9

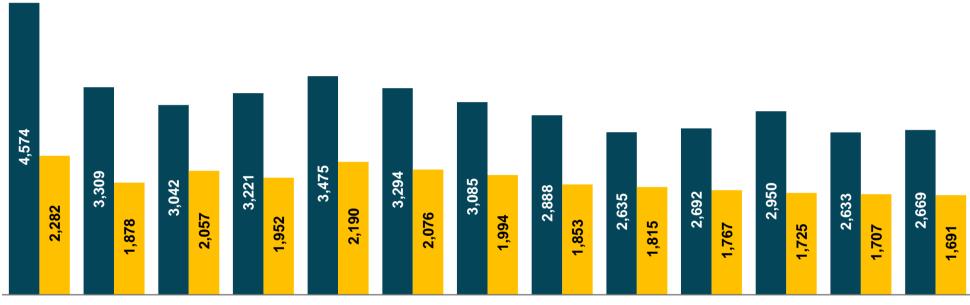
Arabian Group Educational sector

	مدارس امجاد قرطیة Amjad Qurtabe	Al-jawdah	ودارس التليمن العالوية Ai Alson International School AII-AISON	ducted land, the upplace Geory Generation Intel® School	Al-Yasmin
Curriculum					۲
Area (sqm)	20,455	42,28	20,199	19,770	8,571
Ownership	Leased	Owned	Leased	Leased	Leased
Classrooms	125	167	148	60	83
Capacity	3.600	4,500	3,708	1.500	2,065
Number of students	2.762	1.847	3.624	785	2,062
Utilization	77%	41%	98%	52%	100%
Avg. net tuition (SAR)	15,500	16.500	12.000	10.000	5.500
EBITDA contribution ¹	10.6%	3%	9.5%	1.5%	3%
Student to teacher ratio	12	12.2	12.1	9.2	19.1

Highly diversified student base with further room to consolidate

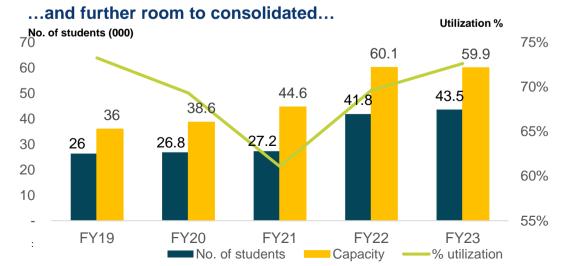
Stable student base across different grades...

Number of students in each grade as of 2022(# students)

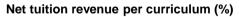


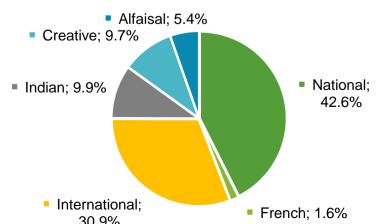
■ 9M 2022 ■ 9M 20212

KG 1st Grade 2nd Grade 3rd Grade 4th Grade 5th Grade 6th Grade 7th Grade 8th Grade 9th Grade 10th Grade11th Grade12th Grade



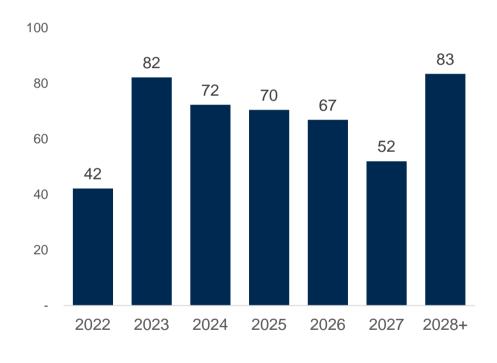
...with a diversified revenue base...





. DEBT SUMMARY

...DEBT MATURITY PROFILE ...



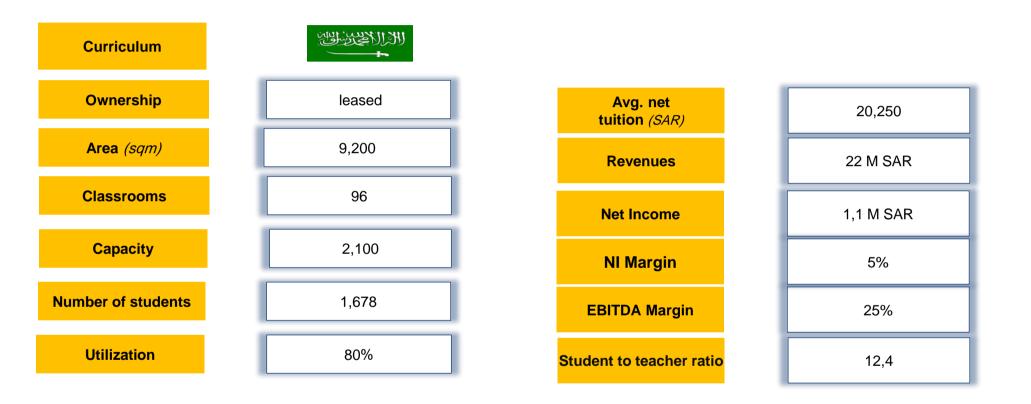
Term Loans

SR in 000s	9M 2022	%
2022	42,127	9.0%
2023	82,112	17.5%
2024	72,266	15.4%
2025	70,405	15.0%
2026	66,870	14.3%
2027	51,962	11.1%
2028	31,639	6.7%
2029	28,773	6.1%
2030	15,333	3.3%
2031	7,667	1.6%
Total	469,154	

Subsequent Events




Nabaa Educational Company



On 26 May 2022, The Company obtained the approval of CMA To Acquire Nabaa Educational Co.(Al-manahij Schools) by issuing 2,087,150 new shares .

As of 9M 2022 (ending April 2022)



New Academic Years 2022-2023 Updates

Overview of national curriculum portfolio

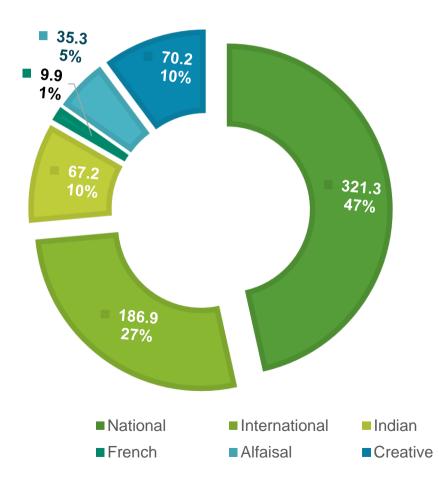
1	Rowad Al- Izdihar	Rowad Al- Rawabi	Rowad Al- Mansoura	Rowad Ishbilia	Rowad Al- Andalus	Nokhba Al- Kharj	Al-Fikr	Al-wsat Schools
Curriculum	E CONTRACTOR							
Capacity	6,125	4,350	2,875	4,375	1,600	920	980	2,424
Number of students 2022	3,189	2,161	1.816	3,434	938	899	622	1,210
Number of students 2023	3,156	2,122	1.752	3,866	846	876	584	911
Avg. net tuition (SAR) 2022	19.100	13.900	10.600	11.400	12.200	8.200	13.400	9.100
Avg. net tuition (SAR) 2023	21.200	15.800	12.500	13.400	12.800	10.100	15.200	10.700
	Rowad Ishbilia Int'l ²	Al-Oruba	Middle East'	Sulaimaniya	New Middle East	Modern Middle East	Al-Elm	
Curriculum					۲	۲		
Capacity	2,700	3,550	3,600	880	4,660	3,550	1,200	o
Number of students 2022	567	2.655	3.147	655	4.399	2.443	1.39	1
Number of students 2023	507	2.347	2.902	637	4.540	2.603	1.29	0
Avg. net tuition (SAR) 2022	17.400	16.100	17.300	13.500	6.500	5.200	14.40	0
Avg. net tuition (SAR) 2023	18.400	18.400	19.600	15.500	8.000	6.200	16.30	0

Arabian Group Educational sector

	مدارس امجاد قر طبق Amjad duritobe Schools Amjad Qurtabe	Al-jawdah	رمارس النلسن العالوية Ar-Alson International School Alf-Alson	مدارس جبل المجد العالمية Gory Generation Intel School Jeel All-majd	Al-Yasmin	نبعة NABA Nabaa
Curriculum	SERIE				۲	
Capacity	3.600	4,500	3,708	1.500	2,200	2,100
Number of students 2022	2.771	1.848	3,624	785	2,062	1,678
Number of students 2023	2,962	2,250	4,609	929	2,290	1,699
Avg. net tuition (SAR) 2022	15,500	16.500	12.000	10.000	5.500	20,250
Avg. net tuition (SAR) 2023	16,500	16.500	13,000	10,000	5,500	20,250

Revenue Break-Down

Revenue by School



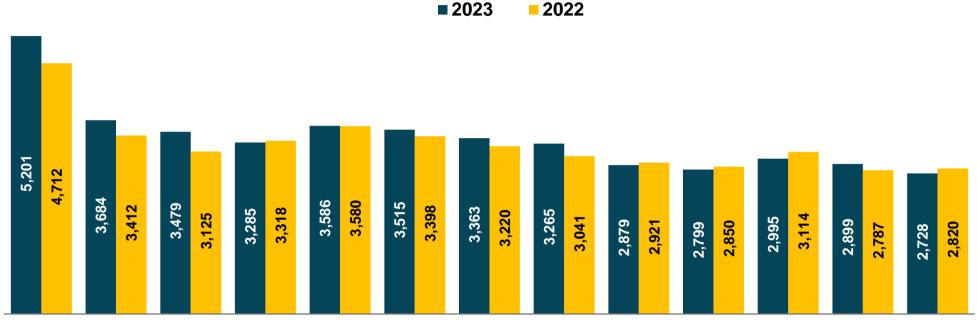
Segment Reporting

SR in 000s	2022	%	2023	%	Var (YTD 22-23)
	Expected		Expected		
National	261,907	45.0%	321,274	46.5%	22.7%
International	168,012	28.9%	186,937	27.1%	11.3%
Indian	60,980	10.5%	67,244	9.7%	10.3%
French	8,584	1.5%	9,882	1.4%	15.1%
Alfaisal- Training	29,798	5.1%	35,306	5.1%	18.5%
Creative-Recruitment	52,725	9.1%	70,172	10.2%	33.1%
Total net revenue	582,006		690,815		18.7%

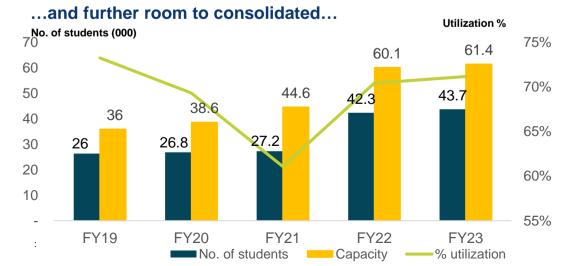
Highly diversified student base with further room to consolidate

Stable student base across different grades...

Number of students in each grade as of 2022(# students)

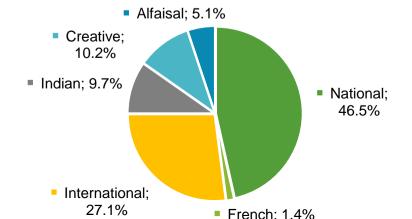


KG 1st Grade 2nd Grade 3rd Grade 4th Grade 5th Grade 6th Grade 7th Grade 8th Grade 9th Grade 10th Grade11th Grade12th Grade



...with a diversified revenue base...

Net tuition revenue per curriculum (%)

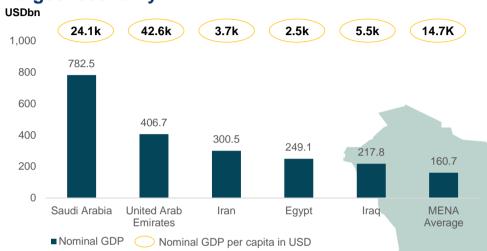




Investment Highlights

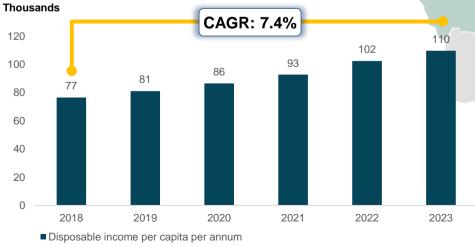
Leading K-12 operator with one of the most diversified offering in KSA

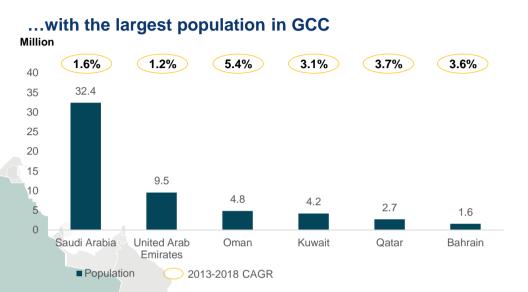
Saudi macroeconomic indicators are highly attractive



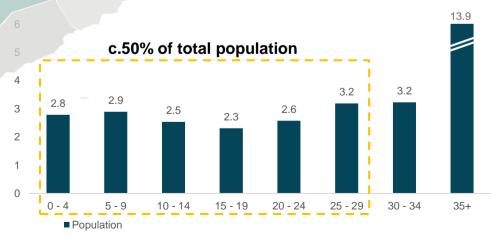
Largest economy in MENA...

Increasing disposable income...

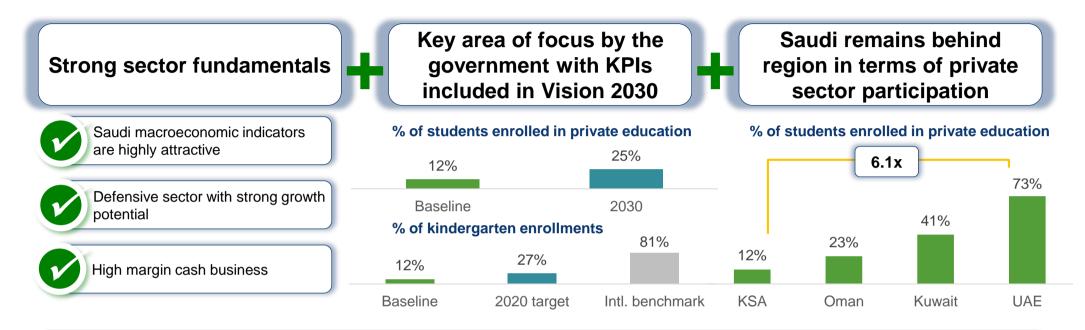




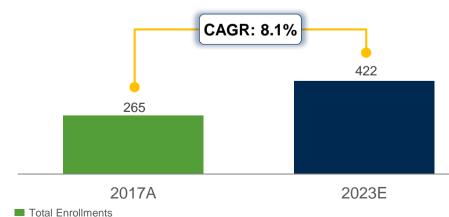
...with an attractive population dynamics



Market fundamentals conducive to support growth



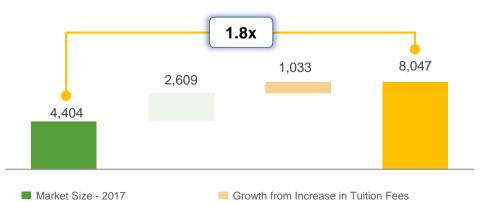
Strong expected growth in enrollments...



Private School Enrollments Evolution – Riyadh City ('000s)

...and the overall market size

Market size growth - Riyadh (SARm)



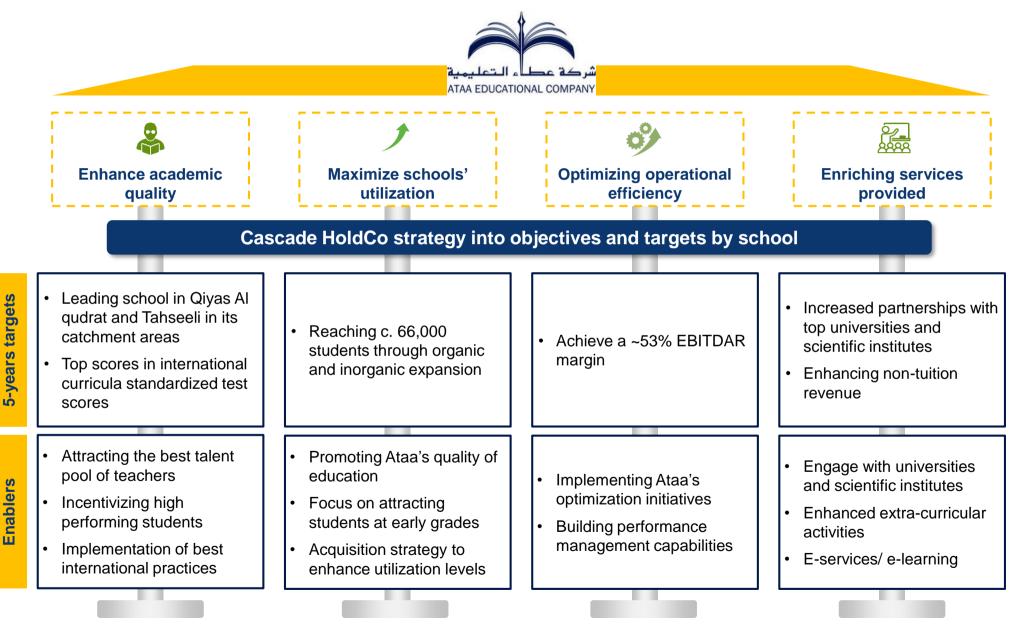
Growth from Increase in Enrollments Market Size – 2023E

Source: ADL, Vision 2030, NTP, Kuwait Statistics Authority, World Bank; Saudi Arabia MoE data; Dubai Statistics Center; UAE MoE data; ADEK Annual 2016-2017 Report; Edarabia; Ministry of Information Affairs Bahrain



Ataa strategy overview Clear defined strategy to drive growth

Clear defined strategy to drive growth



Thank you for your time



