

Commercial Bank of Dubai Investor Presentation - 9M 2015

Dubai, United Arab Emirates 28 October 2015

9M 2015 Performance

Disclaimer

The following applies to this document and the oral presentation of the information in this document by Commercial Bank of Dubai PSC (CBD) and any question-and-answer session that follows the oral presentation (collectively, the *Information*). In accessing the Information, you agree to be bound by the following terms and conditions.

This document is not intended for distribution to, or use by, any person or entity in any jurisdiction or country where such distribution or use would be contrary to law or regulation, nor does it constitute an offer of securities in, the United States, the United Kingdom, Canada, Australia, Japan or any other jurisdiction. In particular this document and the information contained herein do not constitute an offer of securities for sale, nor a solicitation of an offer to buy securities in the United States and this document may not be disseminated, directly or indirectly, into the United States, its territories or possessions, except outside the United States to persons that are not U.S. persons (as defined in Regulation S under the Securities Act) in offshore transactions in compliance with Regulation S. Any failure to comply with this restriction may constitute a violation of United States securities law. Accordingly, each person viewing this document will be deemed to have represented that it is not a U.S. person within the meaning of Regulation S of the Securities Act.

The Information is strictly private and confidential and is being provided to you solely for your information and may not be retransmitted, further distributed to any other person or published, in whole or in part, by any medium or in any form for any purpose. The opinions presented herein are based on general information gathered at the time of writing and are subject to change without notice. The Bank relies on information obtained from sources believed to be reliable but does not guarantee its accuracy or completeness. The financial information contained within this presentation is, unless otherwise specified, taken from the Bank's audited consolidated financial statements and the unaudited condensed consolidated interim financial statements as at and for the six months ended 30 June 2015.

This presentation contains data compilations, writings and information that are proprietary and protected under copyright and other intellectual property laws, and may not be redistributed or otherwise transmitted by you to any other person for any purpose.

The Information has not been independently verified and no responsibility is accepted, and no representation, undertaking or warranty is made or given, in either case, expressly or impliedly, by CBD or any of its officers or advisers as to the accuracy, reliability or completeness of the Information or as to the reasonableness of any assumptions on which any of the same is based or the use of any of the same. Accordingly, no such person will be liable for any direct, indirect or consequential loss or damage suggested by any person resulting from the use of the Information or for any opinions expressed by any such person, or any errors, omissions or misstatements made by any of them. The statements contained in this presentation are made as at the date of this presentation, unless another time is specified in relation to them, and delivery of this presentation shall not give rise to any implication that there has been no change in the facts set forth in this document since that date. Save as otherwise expressly agreed, none of the above persons should be treated as being under any obligation to update or correct any inaccuracy contained herein or be otherwise liable to you or any other person in respect of any such information. Market data used in the Information not attributed to a specific source are estimates of the Bank and have not been independently verified. No reliance may be placed for any purpose whatsoever on the information contained in this document or on its completeness.

Nothing contained in this presentation shall be deemed to be a forecast, projection or estimate of CBD's future financial performance. This presentation may contain statements, statistics and projections that include words such as "intends", "expects", "anticipates", "estimates" and words of similar import. All statements included in this presentation other than statements of historical facts, including, without limitation, those regarding financial position, business strategy, plans and objectives of management for future operations (including development plans and objectives) are forward-looking statements. By their nature, such statements involve risk and uncertainty because they relate to events and depend on circumstances that will occur in the future. No assurances can be given that such expectations will prove to be correct and actual results may differ materially from those projected because such statements are based on assumptions as to future economic performance and are not statements of fact. CBD expressly disclaims to the fullest extent permitted by law any obligation or undertaking to disseminate any updates to these forecasts, projections or estimates to reflect events or circumstances after the date hereof, nor is there any assurance that the policies, strategies or approaches discussed herein will not change. Nothing in the foregoing is intended to or shall exclude any liability for, or remedy in respect of, fraudulent misrepresentation.

CBD Key Financial Highlights: 30 September 2015

- Net profit for the nine months period ending 30 September 2015 was 2.8% higher at AED 915 million as compared to AED 890 million for the same period last year.
- Operating income for the nine months period ending 30 September 2015 was 9% higher at AED 1.77 billion as compared to AED 1.62 billion for the same period last year.
- Operating profit for the first nine months ended September 2015 increased by 3.8% to AED 1.14 billion as compared to AED 1.09 billion for the same period last year.
- Total assets of AED 53.3 billion as at 30 September 2015 were 13.7% higher when compared to the AED 46.9 billion as at the end of last year.
- Loans and advances at AED 39.0 billion as at 30 September 2015 were 22.5% higher than the AED 31.8 billion as at 31 December 2014.
- Customers' deposits of AED 37.4 billion as at 30 September 2015 were 16.3% higher than the AED 32.2 billion as at the end of last year.
- Capital adequacy ratio continues to be robust at 18.1%.
- Return on average assets and average equity was 2.4% and 15.9% respectively.
- Cost to income ratio at 35.5%.
- Coverage ratio for non-performing loans at 102%.
- Advances to stable resources ratio at 89.7%

CBD Summary Financials: 30 September 2015

	As	at
	30 Sep 2015	31 Dec 2014
	(AED I	million)
tal assets	53,314	46,879
et loans and advances	38,989	31,822
ustomers' deposits	37,410	32,161
otal liabilities	45,199	39,068
otal equity	8,115	7,810

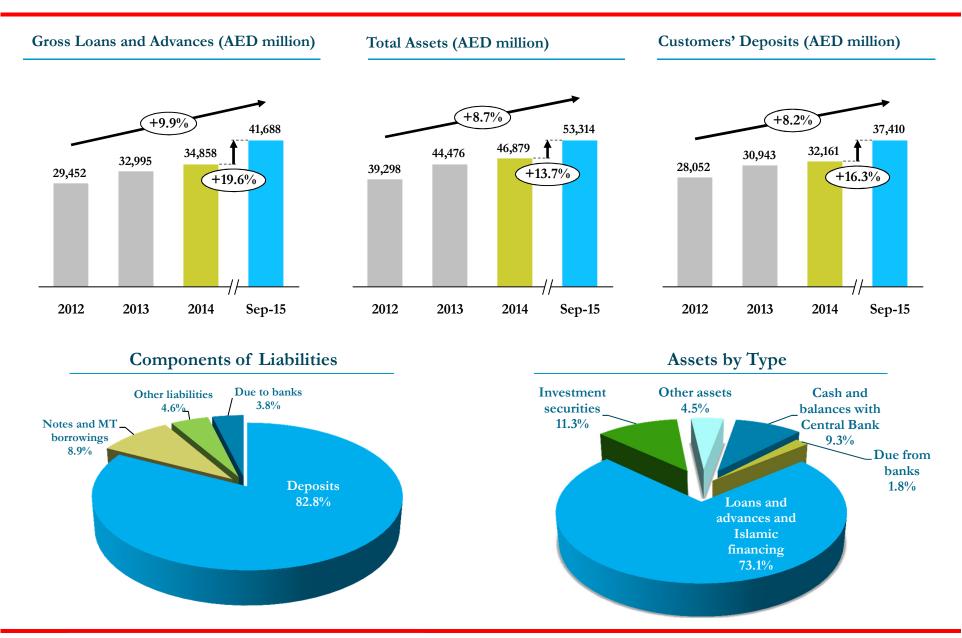
	For the peri	For the period ending		
	30 Sep 2015	30 Sep 2014		
	(AED m	nillion)		
Operating income	1,769	1,623		
Operating expenses	(628)	(524)		
Operating profit	1,141	1,099		
Net profit	915	890		

Key Ratios

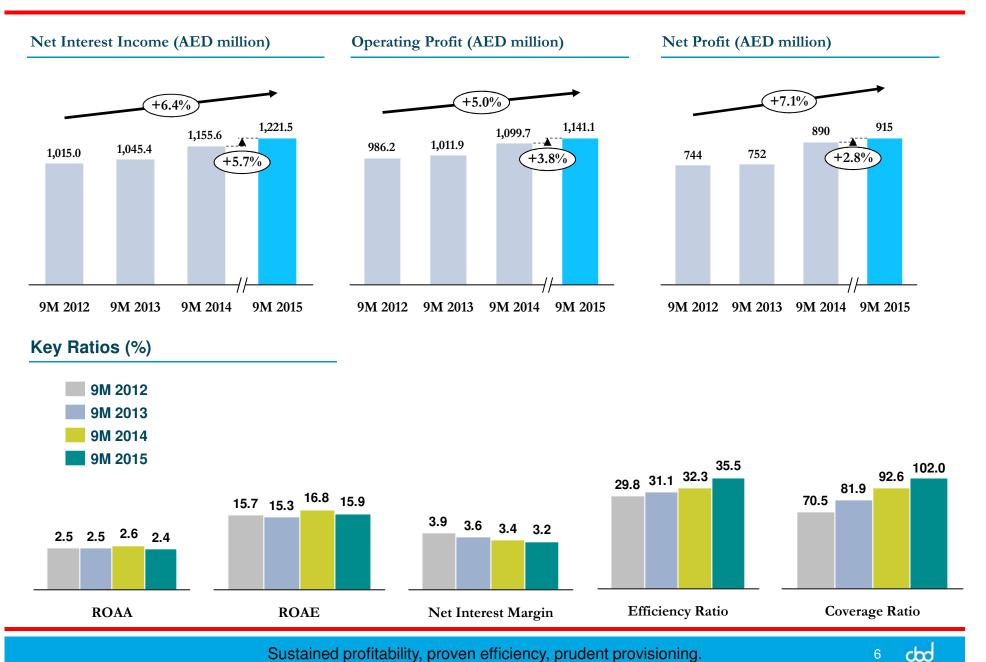
Advances to stable resources	89.7%	82.6%
Net loans to deposit ratio (LDR)	104.2%	98.9%
Capital adequacy ratio	18.1%	18.1%
Tier 1 ratio	16.9%	16.8%

Efficiency ratio	35.5%	32.3%
Coverage ratio	102%	93.7%
Return on average assets	2.4%	2.6%
Return on average equity	15.9%	16.8%

CBD Balance Sheet Indicators: 30 September 2015



CBD Income Statement Indicators: 30 September 2015



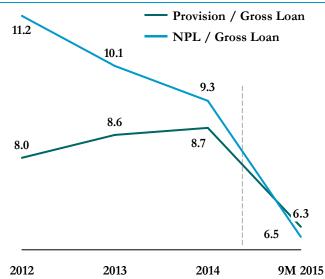
CBD Loans and Advances by Sector: 30 September 2015

	30 Sep 2015	31 Dec 2014
	(AED million)	(AED million)
Manufacturing	1,367	1,156
Construction	1,775	1,537
Real Estate	3,842	3,103
Trade	7,583	7,537
Services	5,445	4,815
Business and investment	9,320	8,228
Banks and financial institutions	1,144	337
Government and public sector entities	5,286	3,614
Personal – mortgage	2,243	1,664
Personal – schematic	2,641	2,234
Others ¹	1,041	633
Gross loans and advances and Islamic financing	41,688	34,858
Less: Provisions for impairment losses	(2,699)	(3,037)
Net loans and advances and Islamic financing	38,989	31,822

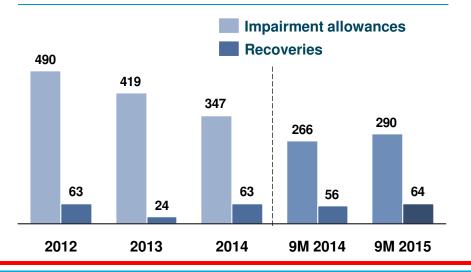
¹ Includes agriculture & allied activities, mining, quarrying, transport and communication.

CBD Advances Portfolio Quality

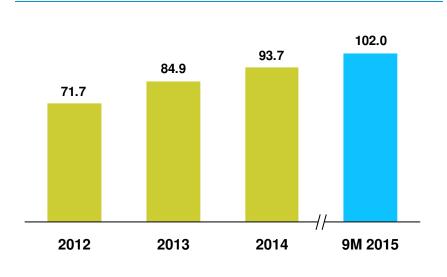
NPL and Provisions / Gross Loans



Impairment Allowances and Recoveries (AED million)



Loan Loss Coverage (%)



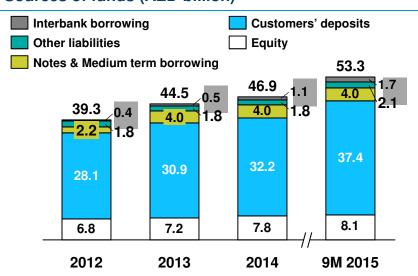
Highlights

- Non performing loans (NPL) to gross loans ratio dropped to 6.3% as at 30 September 2015 compared to 9.3% as at 31 December 2014 as NPLs dropped while gross loans grew by 19.6%.
- Loan loss coverage ratio has improved to 102% as CBD continues its prudent provisioning policy as compared to 84.9% and 93.7% as at 31st December 2013 and 2014 respectively.

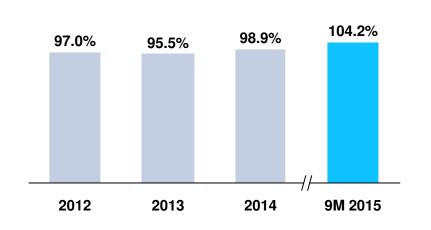
CBD Sources of Funding

Source of funds	Weight (%) 30 Sep 2015	Weight (%) 31 Dec 2014
Customers' deposits	70.18	68.61
Inter-bank borrowing	3.18	2.34
Other liabilities	3.87	3.81
Notes & Medium term borrowing	7.55	8.58
Shareholders' equity	15.22	16.66
Total	100.00	100.00

Sources of funds (AED billion)



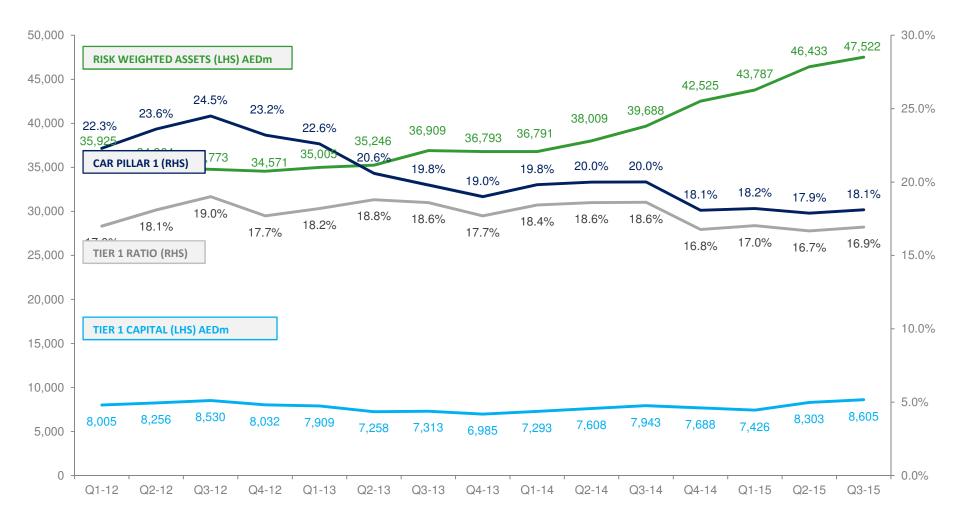
Loans to Deposits Ratio



Customer Deposits (AED million)

	30 Sep 2015	31 Dec 2014
Current Accounts	14,958	13,449
Savings	1,961	1,878
Time Deposits	19,874	16,242
Other Deposits	617	592
Total	37,410	32,161

Capital Adequacy



- Capital Adequacy ratio (Pillar 1) of 18.1% is well above the minimum requirement of 12%.
- CBD's Tier 1 capital ratio at 16.9% against regulatory requirement of 8%.

Segment Performance

AED million	Net I	nterest Incom	e	Non 1	Interest Incom	ne	,	Total Income	
	Actual 9M-2015	Actual 9M-2014	% ↑	Actual 9M-2015	Actual 9M-2014	% †	Actual 9M-2015	Actual 9M-2014	% †
Corporate	367	358	2.5%	176	133	32.6%	543	491	10.7%
Commercial	312	265	18.0%	127	105	21.0%	439	370	18.8%
Personal Banking Group	317	238	33.2%	180	140	28.6%	497	378	31.5%
Treasury and Investment	225	295	(23.7%)	64	90	(28.0%)	289	385	(24.7%)
Total	1,221	1,156	5.7%	548	468	17.2%	1,769	1,623	9.0%

		Total Assets						
	Actual	Actual	Actual	Sep-15/ Dec-14	Sep-15/ Sep-14			
	Sep 2015	Dec 2014	Sep 2014	% ↑↓	% ↑↓			
Corporate	24,720	21,047	21,241	17.5%	16.4%			
Commercial	9,865	8,204	7,736	20.2%	27.5%			
Personal Banking Group	6,946	4,861	4,506	42.9%	54.2%			
Treasury and Investment	11,783	12,767	13,016	(7.7%)	(9.5%)			
Total	53,314	46,879	46,499	13.7%	14.7%			

Total Liabilities							
Actual	Actual	Actual	Sep-15/ Dec-14	Sep-15/ Sep-14			
Sep 2015	Dec 2014	Sep 2014	% ↑↓	% ↑↓			
19,802	15,475	15,179	28.0%	30.5%			
6,446	6,029	6,210	6.9%	3.8%			
13,146	12,417	12,241	5.9%	7.4%			
5,805	5,147	5,314	12.8%	9.2%			
45,199	39,068	38,944	15.7%	16.1%			

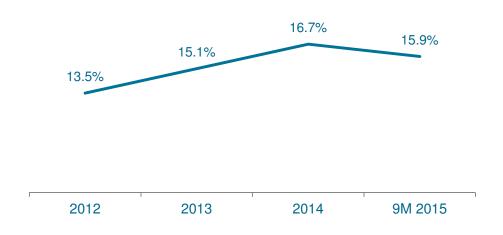
^{*}Refer to sheet 18 (CBD Business Overview) for definition.

CBD Profitability and Key Ratios

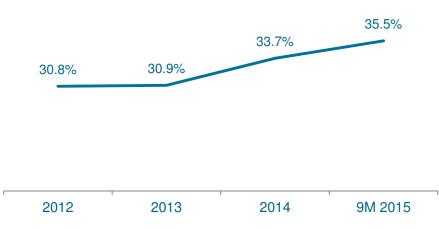
Net Profit (AED million)

1,202 1,010 915 890 859 2012 2013 2014 9M 2014 9M 2015

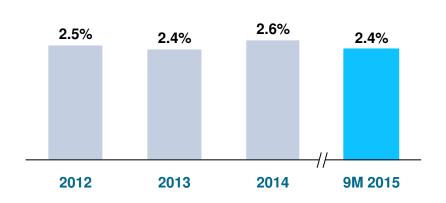
Return on Average Equity



Efficiency Ratio¹



Return on Average Assets



¹ Total operating expenses/total operating income

Appendix

CBD Profile





Public Shareholding
Company by an Emiri
Decree issued by His
Highness the late Sheikh
Rashid Bin Saeed Al
Maktoum and owned by
three foreign banks
(Chase Manhattan,
Commerzbank &
Commercial Bank of
Kuwait) whose combined
shareholding was 78%.



1982

With the introduction of restrictions on foreign banks' operations in the UAE, CBD converted into a national Public Shareholding Company.



2015

CBD is owned by **UAE** entities and nationals

- CBD shareholders: Government of Dubai (via the Investment Corporation of Dubai) 20% and UAE nationals 80%. In accordance with CBD's articles of association, the shares which are listed on the Dubai Financial Market are currently owned and shall be owned by, and may only be acquired by, natural persons having UAE nationality or legal persons or corporations fully owned by UAE nationals.
- CBD is managed by business segments namely Corporate Banking, Commercial Banking, Personal Banking and Treasury & Investments. As of 30 September 2015, the assets of the Corporate Banking segment and Commercial Banking segment together accounted for approximately AED 34.6 billion, or 64.9% of its total assets.
- Launched full fledged Islamic Banking, "Attijari Al Islami", on September 18, 2008 to offer Shari'a compliant banking and financial services.
- CBD has three wholly-owned subsidiaries;
 - CBD Financial Services LLC (CBDFS), which provides brokerage facilities for local shares and bonds.
 - Attijari Properties LLC which provides services for self-owned property management,
 - CBD (Cayman) Limited, which is a special purpose entity (SPE) established for any future issuance of debts.
- And an associate (17.8% shareholding) National General Insurance Co. PSC (NGI), which underwrites life and general insurance business as well as certain reinsurance business.

CBD Board of Directors, Shareholders and Management Team

Board of Directors



Chairman Mr. Saeed Ahmed Ghobash



Vice-Chairman Mr. Khalid Abdul Wahed Al Rostamani



Director Mr. Omar Abdulla Al Futtaim



Director Mr. Shehab Gargash



DirectorMr. Abdulla Saif Al Hathboor



Director Mr. Ali Fardan Al Fardan



Director Mr. Hamed Ahmed Kazim



Director Mr. Mohamed Ali Alabbar



DirectorH.E. Humaid Mohamed
Obaid Al Qutami




Director H.H. Sheikh Maktoum Hasher Al Maktoum



Director Mr. Buti Saeed Al Ghandi

Shareholders



*Investment Corporation of Dubai (ICD)

Management Team

MR. PETER BALTUSSEN Chief Executive Officer

MR. THOMAS PEREIRA Chief Financial Officer

Mr. MURRAY SIMS

General Manager – Personal Banking Group

MR. ALAIN RENAUD

General Manager – Corporate, Commercial and Investment Banking Group

MR. FAHAD ALMHEIRI General Manager – Attijari Al Islami

MR. ANAND MURTI SHARMA

Chief Risk Officer

MR. Walter Lironi

General Manager - Central Transformation Office

CBD Purpose, Mission and Values



Purpose

Building sustainable prosperity through extraordinary banking experiences.



Mission

To be loved for our passion and excellence.



- **A** uthenticity
- **S** implicity
- **P** artnership
- **I**nnovation
- R esponsibility
- **E** xcellence

Corporate Governance

CBD has adopted a Corporate Governance framework consistent with international best practice. The framework is created on principles of fair treatment of all stakeholders, forming the basis of an effective relationship between CBD, its Board of Directors, its shareholders and other stakeholders including customers, regulators and supervisors.

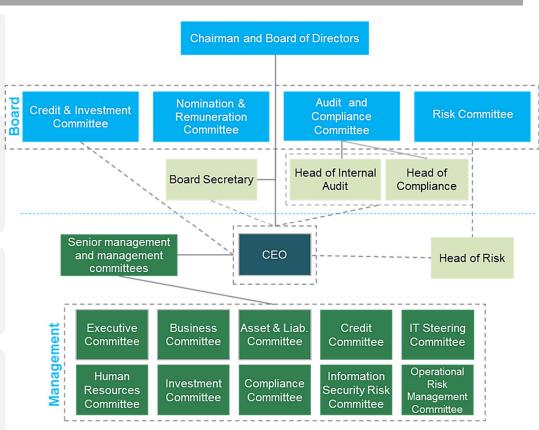
Board of Directors

The Board of Directors has the collective responsibility to ensure the long-term success of CBD and to provide overall direction, supervision and control. It has complete responsibility for CBD's operations and financial stability.

The Board sets CBD's strategic objectives and oversees the senior management. It also ensures the effectiveness of internal control systems and keep a watch on the extent to which CBD abides by the strategic plans and approved policies. In addition, it is responsible for the credibility of CBD's financial reports, the application of appropriate risk policies as well as compliance with all laws in force.

The formation of the Board of Directors is governed by the Federal Law No. 8 of 1984 (as amended). The Board comprises of 11 Directors, each elected for a tenure of three years.

The Board of Directors has delegated authority to CBD's executive management to enter into transactions which are consistent with the Bank's Risk Strategy and policy guidelines.



CBD Business overview

The Bank is managed by four main business segments:

Corporate banking

- Clients with turnover above AED 500 million.
- Provides a range of credit and non-credit banking products (such as overdrafts, term loans, trade finance etc.) and services (such as debt capital markets, payment services, payroll processing etc.) predominantly to large private sector corporate clients.
- Expands its relationships with existing clients and acquired new creditworthy clients within its target market in the UAE.

Commercial banking

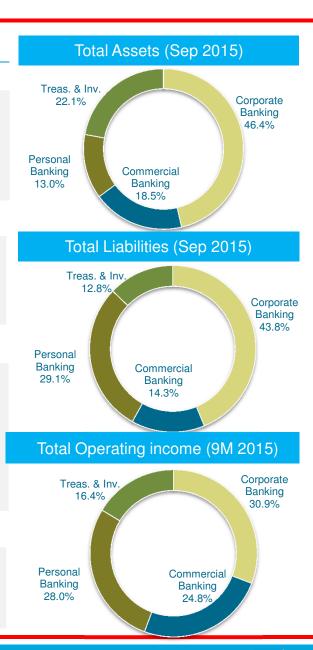
- Clients with turnover from AED 40 million to AED 500 million.
- Provides overdrafts, loans, working capital finance, trade finance and deposit products to Commercial customers.
- Bank of choice for entrepreneurs particularly UAE businesses and businessmen.

Personal banking

- Personal banking clients are divided into the following segments based on income and wealth: categorized as Private Banking (ultra high net worth clients), Affluent Banking (high net worth clients), Personal, Direct and Business Banking clients with turnover from AED 5 million to AED 40 million.
- Offers a range of services to clients, including current accounts, instant access savings accounts, fixed deposit accounts, foreign exchange and money transfer facilities. Unsecured personal loans, overdraft facilities and vehicle finance (through its "Tamwheel" car loan scheme), credit & debit cards and housing mortgages are also offered.

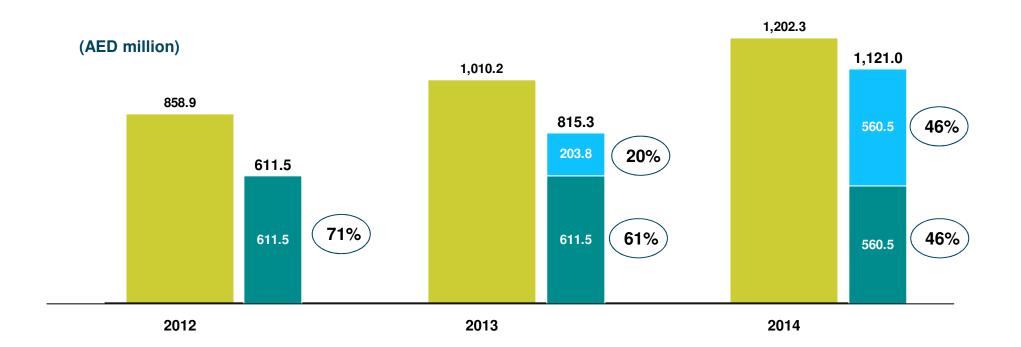
Treasury and Investment

- Services corporate and commercial clients offering hedging solutions and wholesale investment products in foreign exchange, interest rates and commodities.
- Ensures proactive balance sheet management, including the investment portfolio adequate funding and prudent liquidity management to support the Bank's asset growth.



CBD Net Income and Dividend Payout





CBD Credit Ratings

	Long Term	Short Term	Support	Outlook	Comments
Fitch Ratings KNOW YOUR RISK August-15	Α-	F2	1	Stable	 Sound capitalisation and consistent profitability levels Wide interest margins Adequate liquidity Support from Federal and local Government and the Central Bank
	Long Term	Short Term	Support	Outlook	Comments
Micody's Investiges Standing September-15	Baa1	Prime-2		Stable	 Strong overall financial metrics Stable funding profile High probability of systemic support. Geographically concentrated domestic franchise.
	Long Term	Short Term	Support	Outlook	Comments
CAPITAL intelligence July-15	A-	A 2	2	Stable	 Low funding cost & good non interest revenue Good capital adequacy ratio Improving liquidity ratio Support from Federal Government and the Central Bank

Corporate Social Responsibility: 9M 2015

The four elements of CBD's CSR framework



- ✓ CBD signature CSR event is the annual *CBD Youth Athletics Competition* which was held for the first time in 2012. The event in association with the Dubai Sports Council and the UAE Athletics Federation is aimed at promoting public health and fitness through sport. The 4th edition of the CBD Youth Athletics competition finals held on 24 January 2015 at Dubai Police Officers Club. Over 2,200 students from 94 schools participated in the competition.
- ✓ CBD's inaugural sponsorship to the second edition of the *Dubai Tour 2015*. The cycling event witnessed the participation of teams composed of the world's elite cyclists, professional continental teams and national teams. The 663-kilometre event has four stages and is a showcase event as sprint riders race on mostly flat track in and around Dubai.
- ✓ The UAE School Olympics have received a boost with the Commercial Bank of Dubai (CBD) agreeing to a three-year contract to support the grass-roots initiative of the *UAE National Olympic Committee* (UAE NOC).
- ✓ CBD's (silver) sponsorship to the *Careers UAE 2015* held at the Dubai International Convention and Exhibition Centre.

Governance and Transparency

The Bank has established and adopted policies and procedures for governance, risk management, professional ethics and code of conduct, compliance and AML, security and data protection, consumer protection and product responsibility etc.

Employees

The Bank proactively implements the Emiratization initiative to recruit, train and develop as well as retain Emirati staff at all levels. The Bank also strictly adheres to 'SA8000' norms, proactively seeks and addresses employee concerns through various channels, including the Employee Engagement Survey, imparts training and nurtures career development for all employees, ensures health and safety of all stakeholders in all its premises, and has extended various benefits and measures to boost staff welfare etc.

Society and Culture

The Bank promotes awareness of Social Accountability amongst its partners and suppliers, extends philanthropy generously for the needy, supports and participates in creating awareness of issues concerning health, promotes education and sports among youth, and supports and celebrates the local UAE culture etc.

Environment and Sustainability

The Bank supports and participates in creating awareness of environmental issues, has inducted CSR into its core business i.e. lending, by extending credit facilities to green projects and has implemented internal measures to conserve resources by recycling, reducing, reusing etc.



CBD Awards: 9M 2015

Bankers ME Awards

- ✓ Best Kiosk Interface (CBD Digital Kiosk)
- ✓ Best New Online Service (CBD Facebook branch)
- ✓ Best Online Banking Services (CBD Online banking)

International Business Excellence Awards

- ✓ 'Marketing, Social Media and Brand' for our Facebook Branch
- ✓ 'E-Commerce and Digital Experience' for our Virtual Assistant "Sara"
- ✓ Overall Discipline and People

Dubai Economic
Development
Department under
the Dubai Service
Excellence Scheme

 ✓ Best Service Performance Outlets in 2014 – Retail Banking Service Sector (CBD Al Maktoum and Sheik Zayed Road Branch)

"Mystery Shopping"
conducted by the
Business Excellence
Centre of the Dubai
Economic
Department

Best Service Performance Brand 2014

End of presentation