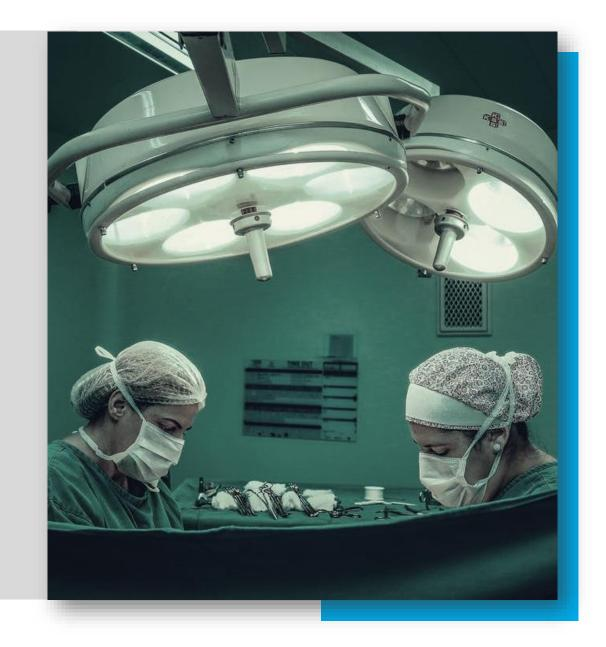
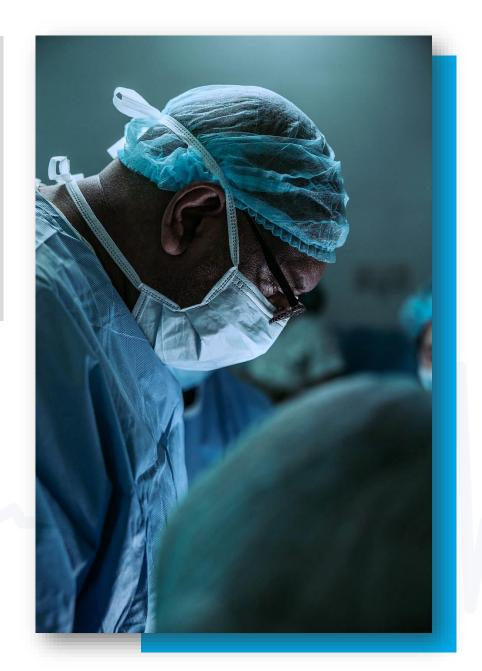
Saudi German Health

Investor Presentation – 1Q 2022







7Hospitals

~1k bed
Operational
Capacity

~90%
Population
Access

5.8k

Total Staff 991

Total Octors 2.0k

Total Nurse

4.1

Avg. Length of Stay

63%

Utilization Rate (Beds) 62%

Utilization Rate (Clinics)

405k*

npatient Censes 8.7_{mn}*

Outpatient Censes 216k*

Performed Surgeries



Mission

To Provide Evidence-Based, Safe Medical Services Delivered with Effective Management, Engagement with Our Community and Fulfillment of Our Stakeholder's Needs.



Vision

To be the Leader in Improving People's Lives.



TABLE OF CONTENT

01 Overview

O2 Market Landscape O3
Financial &
Operational
Highlights

O4
Updates &
Strategic Focus

051Q 2022 Results



01

Overview



Our People



Eng. Sobhi Batterjee
Chairman



Makarem Batterjee President and Vice Chairman



Dr Ahmed Shebl Group Chief Executive Officer



Madani Hozaien Group Chief Financial Officer

About Saudi German Health

Saudi German Health at a Glance

Middle East Healthcare Company (MEAHCO), publicly known as Saudi German Health (SGH), is a leading healthcare provider in Saudi Arabia. Building on a long family legacy as medical pioneers in the Kingdom, Saudi German Health was founded by the Batterjee family 33 years ago to relieve people's suffering and have a positive impact on their health.

In 1988, Eng. Sobhi Batterjee, Chairman of Saudi German Health, and Dr. Khalid Batterjee, Vice President of Saudi German Health, established the first hospital in Jeddah and collaborated with German University Hospitals to bring advanced German healthcare standards and expertise to the local community for the first time in the Kingdom of Saudi Arabia. These associations inspired the 'German' in our name.

Since then, MEAHCO has been expanding and growing its presence organically on firm footing. MEAHCO is the most geographically diverse healthcare player in Saudi Arabia with a total licensed capacity of 1,517 beds and a comprehensive network of 7 full-fledged hospitals in Jeddah, Asser, Riyadh, Madinah, Hail and Dammam, enabling it to access ~90% of the Kingdom's population.

A Revamped Vision

Old Branding شركة الشرق الأوسط للرعاية الصحية (ميكو) MIDDLE EAST HEALTHCARE COMPANY (MEAHCO) SAUDI GERMAN HOSPITALS GROUP مجموعة مستشفيات السعودي الألماني



Equity Growth Story

217 Licensed Beds **300** Licensed Beds **150** Licensed Beds **150** Licensed Beds **35** Operational Beds **204** Operational Beds **214** Operational Beds **90** Operational Beds 98 Operational Beds **16** Clinics 131 Clinics **69** Clinics 24 Clinics **16** Clinics 2020 2022 1988 2001 2017 Launch of One-Day Surgery Establishment in Establishment in Establishment in Establishment in Dammam & Riyadh Hospital Joined Hospital in Jeddah Jeddah Riyadh Hail Mayo Clinic Network 排 ~ 2021 2003 2000 2018 Rebranding to Establishment in Establishment in **Beverly Clinics** "Saudi German Health" Madinah Asser 20 Clinics **400** Licensed Beds **300** Licensed Beds **291** Operational Beds **197** Operational Beds 89 Clinics 58 Clinics

Saudi German Health's Brand Footprint

4 COUNTRIES

12 HOSPITALS

30+
YEARS

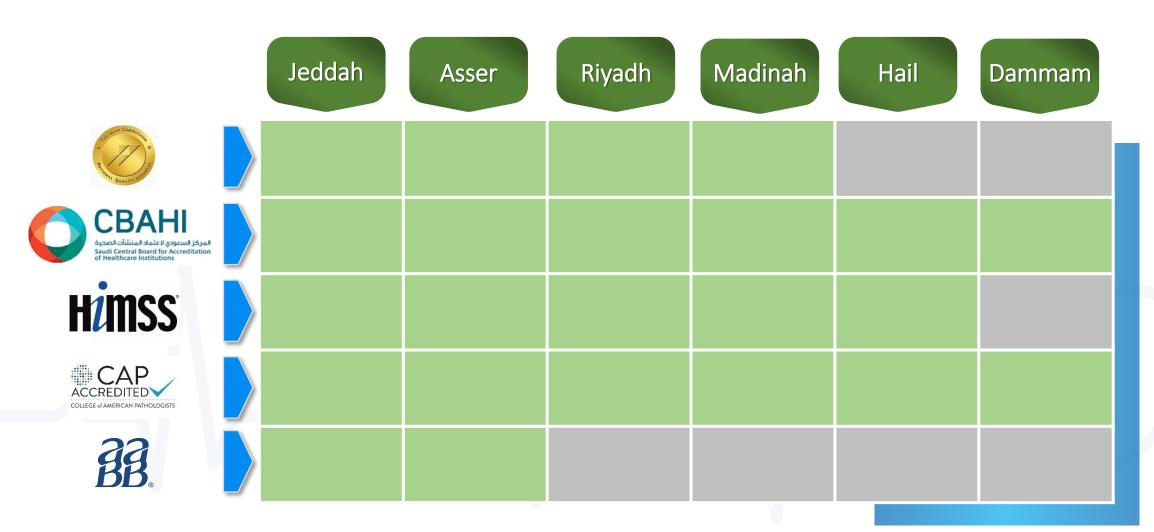
44
SPECIALITIES



- 6 Owned
 - > Jeddah
 - Asser
 - Riyadh
 - Madinah
 - ➤ Hail
 - > Dammam
- 1 Leased
 - > Jeddah
- **Q** United Arab Emirates
 - 3 Hospitals
 - Dubai
 - > Sharjah
 - Ajman
- **Q** Egypt
 - 1 Hospital
 - Cairo
- **?** Yemen
 - 1 Hospital
 - > Sana



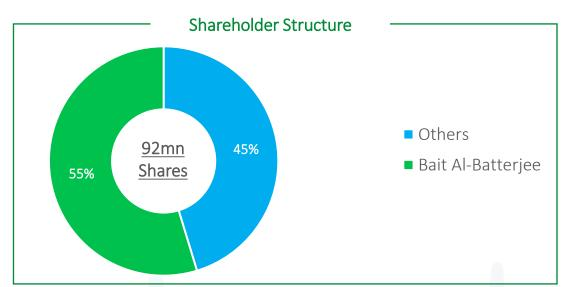
Accreditations



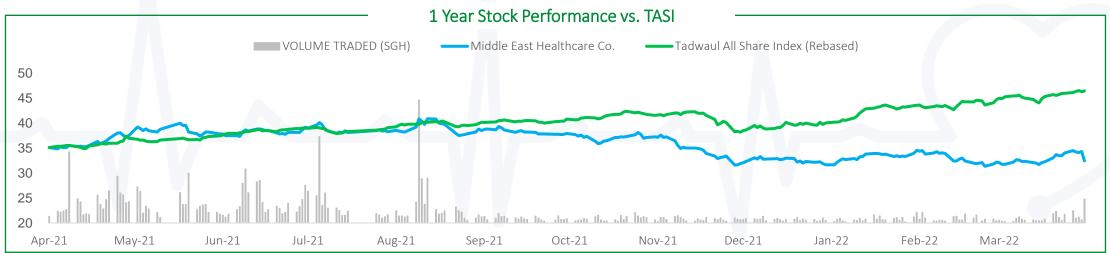




Share Overview



	SGH Share Data	
Market Cap. (SAR mn)	3011 Share Data	2,987
Market Cap. (USD mn)		796
52-Week High (SAR)		40.85
52-Week Low (SAR)		31.35
3-month ADTV (SAR mn)		13
12-month ADTV (SAR mn)		32



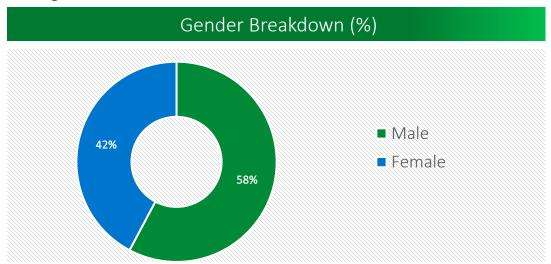


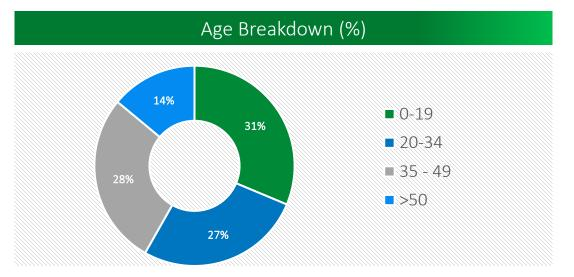
02

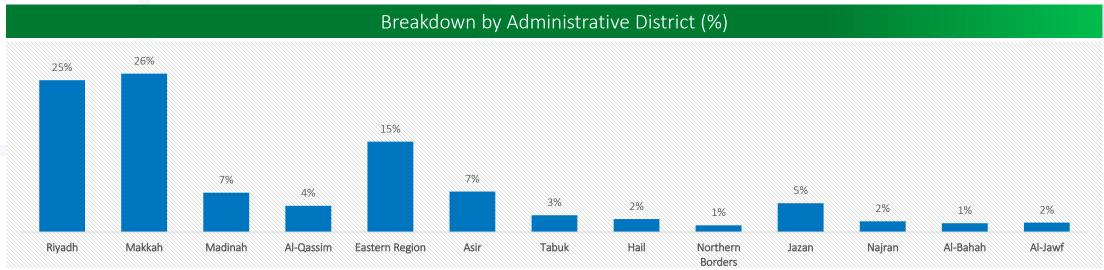
Market Overview



Population at a Glance

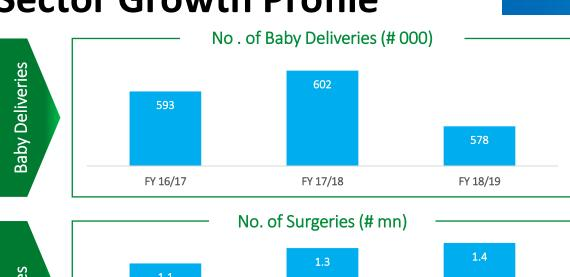


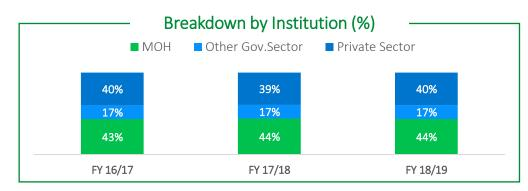


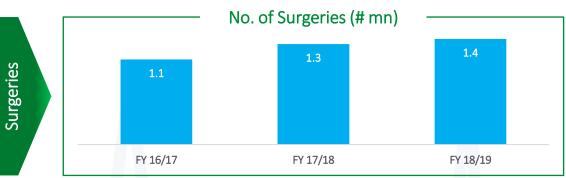


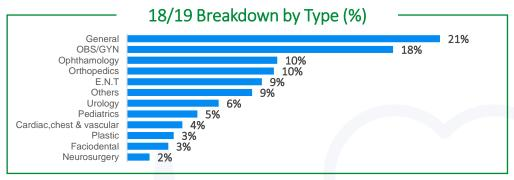
^{*}Sources: Kingdom of Saudi Arabia - General Authority for Statistics

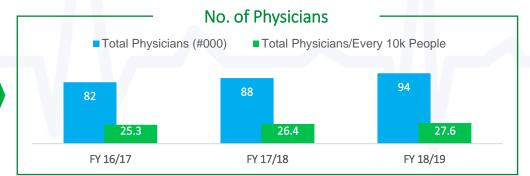
Sector Growth Profile

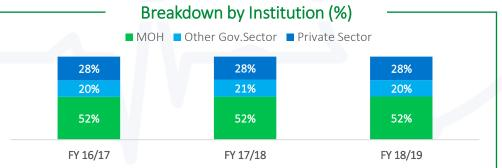










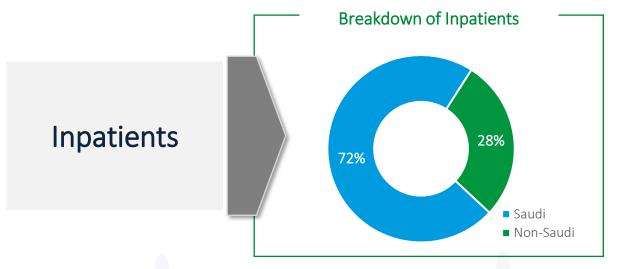


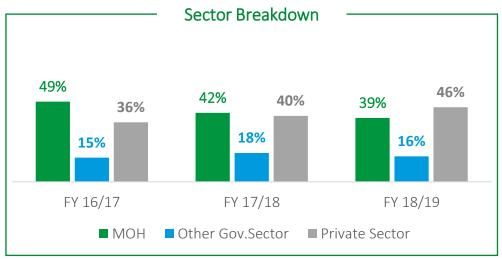
Physicians

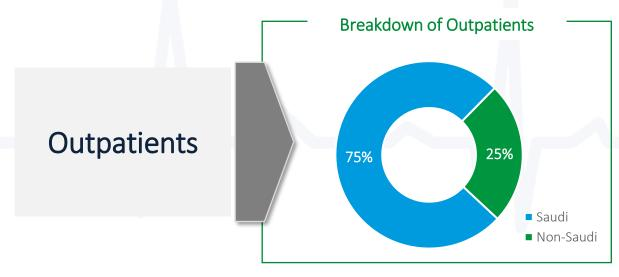


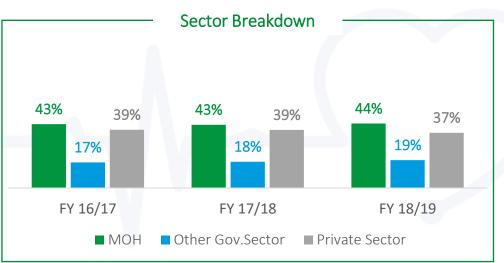
^{*}Sources: Kingdom of Saudi Arabia - General Authority for Statistics

Inpatients & Outpatients at a Glance









^{*}Sources: Kingdom of Saudi Arabia - General Authority for Statistics

With Clear Room for Growth

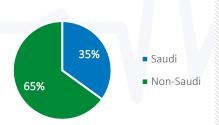


^{*}Sources: Kingdom of Saudi Arabia - General Authority for Statistics

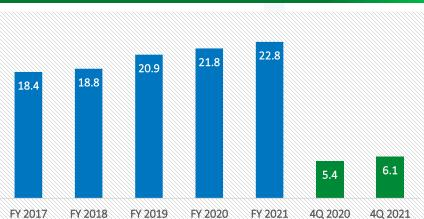
Health Insurance (1-2)





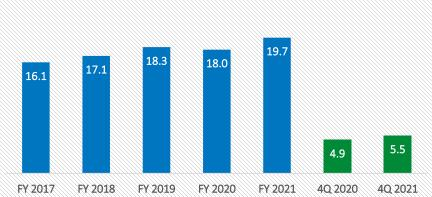






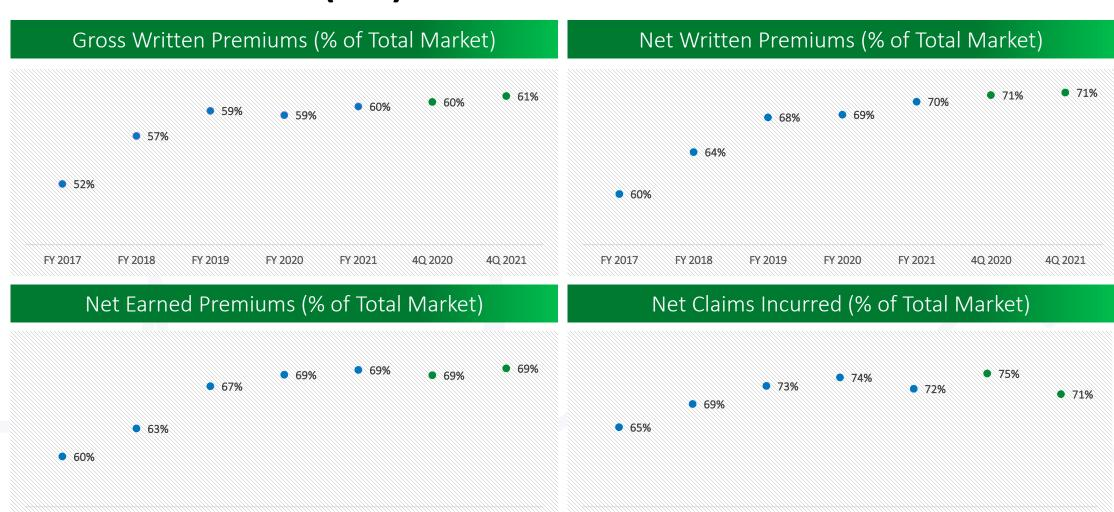






^{*}Sources: Saudi Central Bank, Council of Cooperative Health Insurance

Health Insurance (2-2)



FY 2020

FY 2021

4Q 2020

4Q 2021

FY 2017

FY 2018

FY 2019

FY 2020

FY 2021

4Q 2020

4Q 2021

FY 2019

FY 2017

FY 2018



^{*}Sources: Saudi Central Bank, Council of Cooperative Health Insurance



03

Finanical & Opeational Highlights

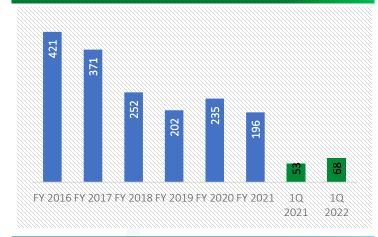


Key P&L Indicators

Revenue (SAR mn)



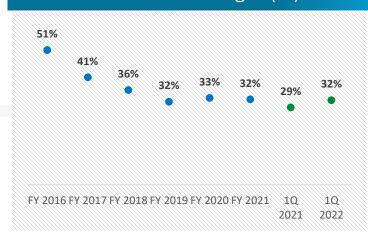
EBITDA (SAR mn)



Net Profit After Zakat (SAR mn)



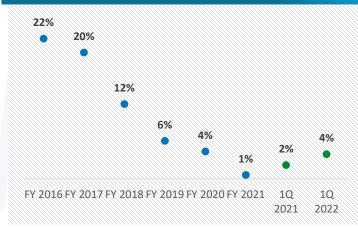
Gross Profit Margin (%)



EBITDA Margin (%)



Net Profit Margin (%)



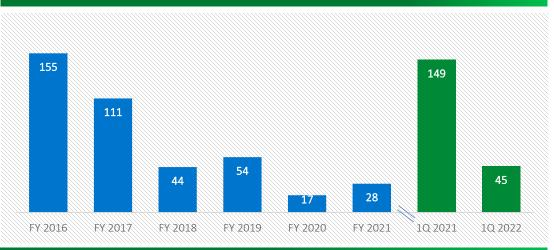


Key Balance Sheet Metrics

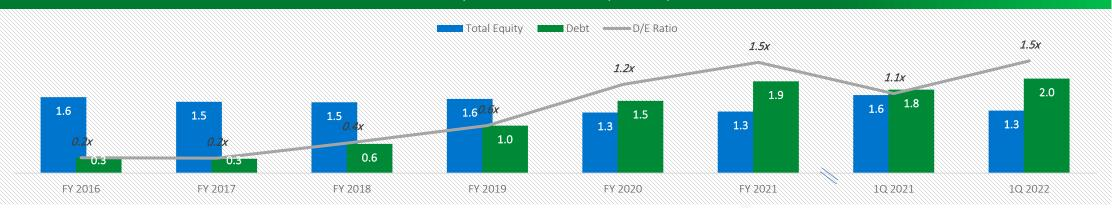


Cash and Cash Equivalent (SR mn)



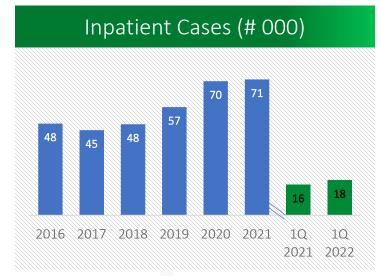


Capital Structure (SR bn)





Key Operational Metrics (1-2)







Performed Surgeries (# 000)



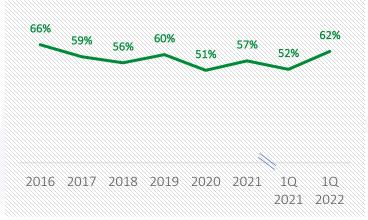
Average Length of Stay (# Days)



Beds Utilization Rate (%)



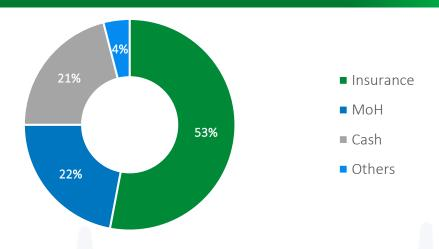
Clinics Utilization Rate (%)



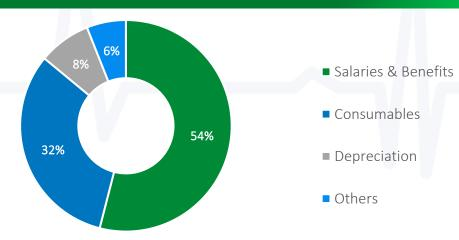


Key Operational Metrics (2-2)

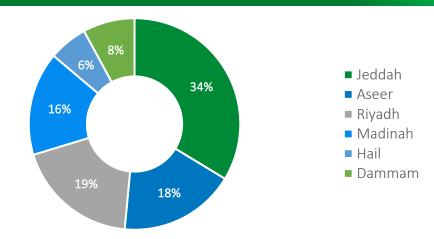
Revenue Breakdown – 1Q 2022



CoGS Breakdown – 1Q 2022

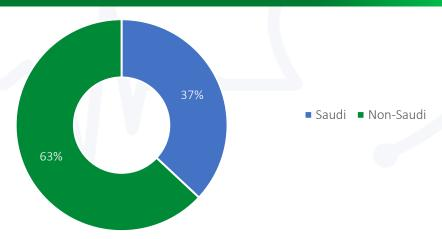


Revenue Breakdown – 1Q 2022



* Jeddah includes SGH Jeddah, Beverly Clinics, AJ Sons, and Management Fees

Saudization Rate (%)







04

Updates & Strategic Focus



Expansion & CAPEX



Riyadh Outpatient Tower

134 beds,160 clinics
Capex 194 million
To be operational 4Q
2022

Makkah Hospital

300 beds Capex 389 million To be operational 4Q 2022 Makkah Housing

Capex 114 million
To be operational 3Q
2022

Dammam Housing


Capex 90 million
To be operational 4Q
2022

One Day Surgery Hospital

35 beds,16 clinics Rent SAR 7 mn in 2 years 2Q 2022



Turnaround Revolution



Integration

Diversification

Digital Transformation

Accreditation

Restructure

Cost Efficiency

Technology

Patients
Satisfaction



Hospitals Under Management Pipeline

Egypt

- SGH Alex West
- SGH Giza



- SGH Lahore
- SGH Islamabad
- SGH Karachi
- BTPL Lahore



• SGH Casablanca





05

1Q 2022 Results



Income Statement

(In SAR mn)	1Q 2022	1Q 2021	Change
Revenue	513	418	23%
Cost of Revenue	(348)	(295)	
Gross Profit	165	123	34%
Gross Profit Margin	32.1%	29.4%	
Selling & marketing Expenses	(5)	(6)	
General & Administrative Expenses	(125)	(99)	
Operating Profit	35	17	102%
Operating Profit Margin	6.9%	4.2%	
Other Income	2	4	
Finance Cost	(12)	(11)	
Profit before Zakat	26	11	146%
Zakat	(6)	(2)	
Net Profit	20	9	121%
Net Profit Margin	3.9%	2.2%	
Distributed as:			
Parent Company	20	12	69
Non-Controlling Interest	(0)	(3)	



Balance Sheet

(In SAR mn)	Mar 2022	Dec 2021
Property and Equipment	2,378	2,357
Right of Use Assets	34	33
Intangible Assets	7	7
Total Non-Current Assets	2,419	2,397
Inventories	152	156
Account Receivable	1,388	1,282
Prepayments and Others	121	110
Cash and Bank Balances	45	28
Total Current Assets	1,706	1,576
Total Assets Total Assets	4,126	3,972
Share Capital	920	920
Statutory Reserve	194	194
Retained Earnings	164	144
Equity Attributable to Shareholders	1,278	1,258
Non-Controlling Interests	37	38
Total Equity	1,315	1,295
Term Loans	1,145	187
Lease Obligations	29	11
Other Non-Current Liabilities	10	27
Deferred Income	11	12
Employees' End of Service Benefits	233	231
Total Non-Current Liabilities	1,427	468
Short-Term Borrowings	844	1,745
Other Non-Current Liabilities	7	7
Lease Obligations	8	7
Accounts Payable	319	299
Accrued Expenses and Others	188	140
Zakat Payable	16	10
Total Current Liabilities	1,383	2,209
Total Liabilities	2,810	2,677
Total Liabilities and Equity	4,126	3,972

Thank You