



BOROUGE

ANALYST & INVESTOR PRESENTATION

FOR THE THREE-MONTH PERIOD ENDED
31 MARCH 2023

28 April 2023

DISCLAIMER



This presentation has been prepared by the Borouge PLC and its subsidiaries (the "Company") based on publicly available information and non-public information to assist you in making a preliminary analysis of the content referenced herein solely for informational purposes. It should not be construed as an offer to sell or a solicitation of an indication of interest to purchase any equities, security, option, commodity, future, loan or currency including a private sale of shares in the Company (the "Financing Instruments").

It is not targeted to the specific investment objectives, financial situation or particular needs of any recipient. It is not intended to provide the basis for any third-party evaluation of any Financing Instrument or any offering of them and should not be considered as a recommendation that any recipients should subscribe for or purchase any Financing Instruments.

The recipient agrees to keep confidential any information contained herein and any other written or oral information otherwise made available in connection with any potential transaction related to this presentation and shall not reproduce, publish, distribute or otherwise divulge such information to any other person(s) other than in accordance with any applicable non-disclosure agreements executed by the recipient with the Company.

None of the Company or any of its affiliates or advisors make any representation or warranty as to the fairness, accuracy, adequacy or completeness of the information, the assumptions on which it is based, the reasonableness of any projections or forecasts contained herein or any further information supplied or the suitability of any investment for your purpose. None of the Company or any of its affiliates or advisors, or their respective directors, officers or employees, share any responsibility for any loss, damage or other result arising from your reliance on this information. Each of the Company, its affiliates and advisors therefore disclaim any and all liability relating to this presentation including without limitation any express or implied representations or warranties for statements contained in, and omissions from, the information herein. No recipient of this presentation should rely upon any information contained in this presentation, including but not limited to any historical financial data, forward looking statements, forecasts, projections or predictions.

The Company, their affiliates and advisors are acting solely in the capacity of an arm's length counterparty and not in the capacity of your financial advisor or fiduciary. Such information is represented as of the date and, if applicable, time indicated and the Company, its affiliates and advisors do not accept any responsibility for updating any such information.

Nothing in this presentation should be construed as legal, tax, regulatory, accounting or investment advice. The recipients should seek and rely upon the advice of its own professionals and other advisors for such matters.

This presentation may be recorded and the Company will assume that, by attending this presentation the recipient consents to such recording.



AGENDA AND PRESENTERS







Hazeem Sultan Al Suwaidi Chief Executive Officer



Rainer Hoefling Chief Marketing Officer



Jan-Martin Nufer Chief Financial Officer



Louis Roland R. Desal Chief Operating Officer









SUCCESSFUL COMPLETION OF PLANNED BOROUGE 2 TURNAROUND, IMPROVING POLYOLEFIN PRICES IN THE QUARTER AND STRONG PERFORMANCE FROM VALUE ENHANCEMENT PROGRAMME



Highlights from the three months ended 31 March 2023



Revenue declined 13% q-o-q, driven by 18% fall in quarterly sales volumes, primarily **due to planned turnaround of Borouge 2 facility**



Net profit fell 19% q-o-q driven by lower sales volumes, partially **offset by higher product selling prices and cost savings. Profit margins remained stable**



Improved PE and PP pricing q-o-q, reflecting strong positioning in our markets and demand for differentiated products



Successful launch of value enhancement programme is delivering material cost efficiencies and revenue optimisation, supporting margins



Strong cash conversion of 82%

\$1.38bn

Q1 23 revenue, -13.1% q-o-q

\$460m

Q1 23 Adjusted EBITDA, 33.3% margin

\$199m

Q1 23 profit for the period, -19.5% q-o-q

\$378m

Q1 23 operating free cashflow, **82.1% cash conversion**



Value Enhancement Program already delivering significant cost savings and revenue enhancements

Exploring international expansion in geographies and markets that align with existing strategic priorities



MACROECONOMIC CHALLENGES AND OPPORTUNITIES



While global, industry-wide challenges exist...

Inflationary environment

Economic slowdown

Volatility in oil and gas markets

Global price softening



Conversion & logistics variable costs



Softening product demand



Rising feedstock costs



Premia compression

...Borouge is addressing global megatrends

...Serving high growth markets

...And market demand is outstripping



Growth in population and emerging economies



Food waste and scarcity



Healthcare and **Hygiene Demand**



Mobility and electrification



Water access and sanitation



Energy transition

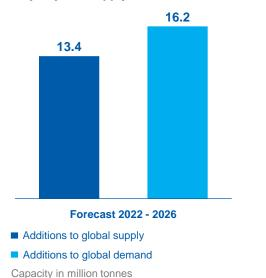


Growth (3)

CAGR (3)

supply

Global Polyethylene Supply and Demand Additions (4)



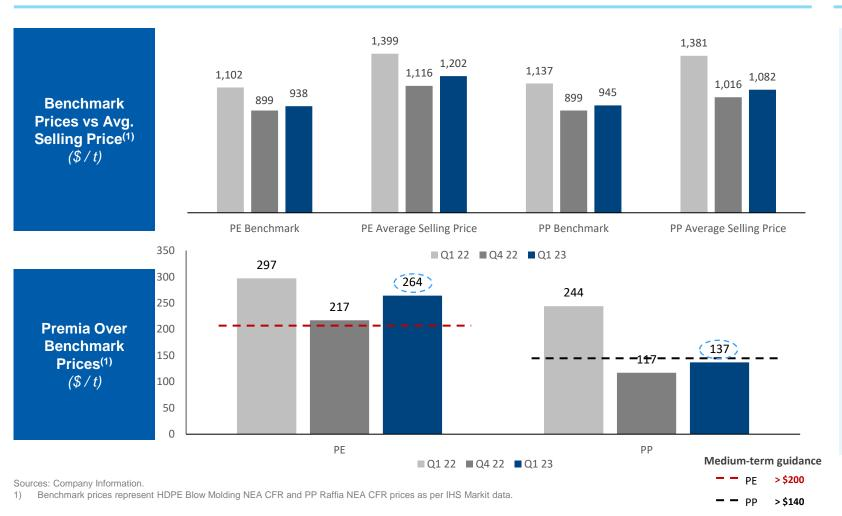
Sources: Company Information, IHS Markit

- Figure not reconciling with Global Polyolefins Demand chart due to rounding
- 2022 2026 CAGR (capacity on million tonnes)
- 2022 2026 Based on announced capacity only

POLYOLEFINS MARKET & PREMIA UPDATE



Product Prices and Premia Evolution



Commentary

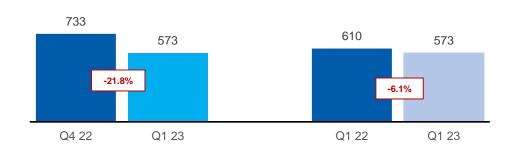
- Q1 average selling prices strengthened, driven by healthy demand
- PE: avg. selling price up 8% in Q1 to reach \$1,202/t
 - Q1 premia of \$264/t (+22%)
- PP: avg. selling price up 6% in Q1 to reach \$1,082/t
 - Q1 premia of \$137/t (+17%)

OPERATIONAL PERFORMANCE

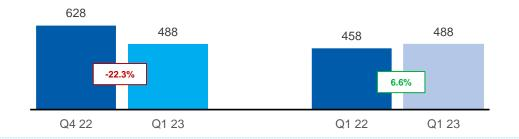


Sales Volumes⁽¹⁾

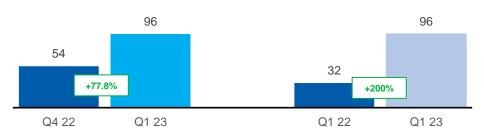












Sources: Company Information.

- 1) Proforma combined ADP and PTE for Q1 22. Borouge plc actuals for Q1 23 and Q4 22.
- 2) Consists of ethylene and byproducts.

Commentary

- Production volumes increased by 6.7% yearon-year, and declined by 18.7% compared to the previous quarter, due to the planned turnaround of Borouge 2, which is now complete
- Successful and safe reinstatement of LDPE unit, resulting in XLPE starting up again utilizing LDPE base resin
- PP5: successful test run of differentiated grades as part of initiative to extend product portfolio
- Capacity utilisation impacted by Borouge 2 turnaround and coming from exceptional Q4 22 production levels

• PE: 78% (Q4 22: 99%)

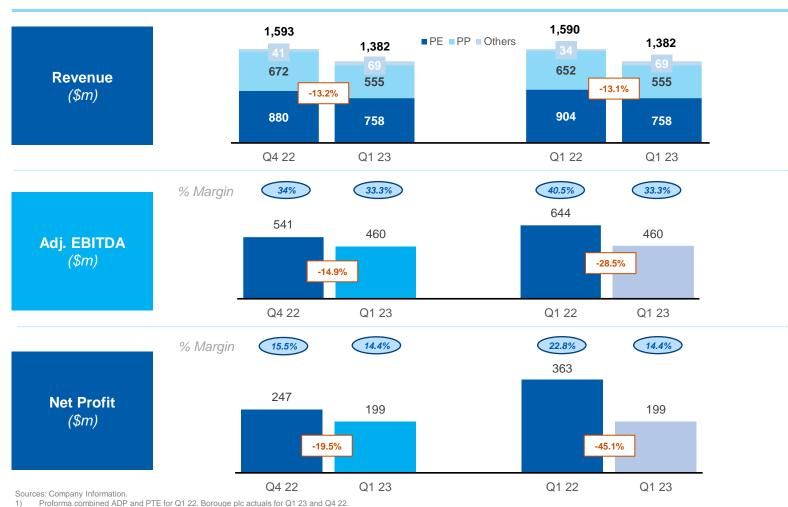
• PP: 81% (Q4 22: 104%)



REVENUE & PROFITABILITY



Key Metrics⁽¹⁾



Commentary

- Q1 23 revenue declined 13.3% q-o-q and 13.1% y-o-y, due to the planned turnaround of Borouge 2
- Q1 23 adjusted EBITDA margin was stable qo-q at 33.3%, reflecting cost savings and revenue optimisation
- Net profit declined 19.5% from the previous quarter, driven by lower sales volume which was partially offset by strengthening product selling prices and Value Enhancement Programme

COSTS



Key Metrics⁽¹⁾



Commentary

- Overall cost base declined 12% q-o-q
- Decrease in cost line items for Q1 23 in comparison vs. previous quarter, led by significant cost efficiencies realised from the Value Enhancement Programme
- Reduction in selling and distribution expenses by 42.8% y-o-y and 33% q-o-q, as well as a decline in cost of sales by 9.3% for the period compared to the previous quarter
- Feedstock prices higher due to higher market rate of externally sourced propylene and Borouge 2 turnaround preventing utilisation of OCU for cost advantaged internal propylene production

Sources: Company Information.

¹⁾ Proforma combined ADP and PTE for Q1 22. Borouge plc actuals for Q1 23 and Q4 22.

VALUE ENHANCEMENT PROGRAMME



Reinforcing robust financial profile

Positioning for sustainable future growth

Proactively addressing market challenges

\$400 million value enhancement programme, focused on **high-impact cost efficiencies and revenue optimisation**, directly supporting Borouge's sustainable growth strategy



LOGISTICS VARIABLE COSTS



CONVERSION VARIABLE COSTS



FIXED COSTS



REVENUE OPTIMISATION

Expected to sustain a 15% positive EBITDA impact from 2024, versus the 2022 baseline

Q1 23: +\$100m in cost savings and revenue optimisation

Logistics variable costs (57%)

Revenue optimisation (28%)

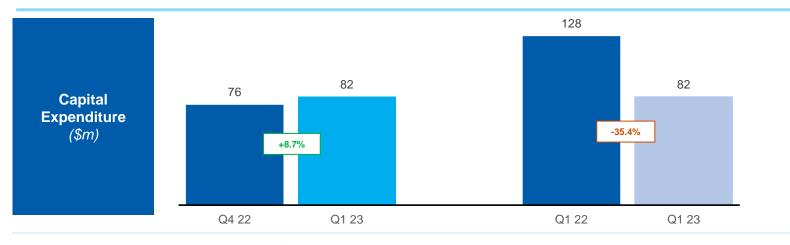
Fixed costs (9%)

Conversion variable costs (6%)

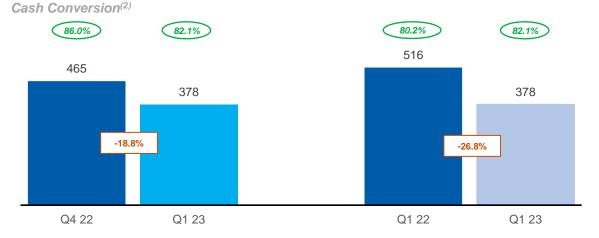
CAPEX & FREE CASH FLOW



Key Metrics⁽¹⁾







Commentary

- Higher capex in Q1 23 at an 8% increase q-oq, primarily reflects investment in Borouge 2 turnaround
- Strong cashflow conversion at 82% supports commitment to pay \$1.3 billion in dividends for FY 2023

Sources: Company Information.

- Proforma combined ADP and PTE for Q1 22. Borouge plc actuals for Q1 23 and Q4 22.
- Cash conversion defined as operating free cashflow (Adjusted EBITDA Capital Expenditure) as a percentage of Adjusted EBITDA.
- Adjusted Operating Free Cash Flow is calculated as Adjusted EBITDA less capital expenditure.

OUTLOOK



Market

- Activity in Borouge's core Asia Pacific and Middle East markets remains stronger than in developed markets, with economic growth rates ahead of developed economies
- Sales to energy & infrastructure customers remains strong, comprising 46%¹ of polyolefin sales volumes in 1Q 23

Prices

- Management re-affirms over-the-cycle premia guidance of \$200 / tonne for PE and \$140 / tonne for PP
- Analysts expecting stable demand growth in target markets data for consumption in China are positive
- Higher oil prices to benefit Borouge's cost-efficient production advantages

Volumes & Mix

- Borouge will sell production volumes in 2023 with focus on differentiated products
- We will stay agile, taking growth opportunities across core markets

Costs & Margins

- Value enhancement programme achieving significant efficiencies in fixed and variable costs, and revenue optimisation to support margins
- Ethane costs remain effectively fixed and cost advantaged. Propylene costs remain elevated in-line with market.
 OCU playing important cost benefit role with internal propylene substitution full utilization will be maintained post-Borouge 2 turnaround

Sources: Company Information

Polyolefin only, excluding volume sales of ethylene and others

CONCLUDING REMARKS





Improved pricing in the quarter



Value enhancement programme delivering significant efficiencies



Strong balance sheet supporting future growth opportunities



Committed to product innovation and differentiation, while tactically placing volumes to meet demand



Reiterate commitment to paying \$1.3 billion in dividends for FY23







THANK YOU

www.borouge.com/en/investor-relations

ir@borouge.com

